
## Manufacturing Equipment for the Apparel Industry 2019



## **72 Hours or FREE\* Policy**

As the leading supplier of automated sewing workstations, Atlanta Attachment Company pledges unequaled service and support to our valued customers. We pledge to maintain inventories of the recommended spare parts for our automated workstations\* and to ship those replacement parts within 72 hours. If the expendable replacement parts are not shipped within 72 hours they will be Free of Charge!

\* Contact sales for the recommended spare parts list and the model workstations covered.

## **Statement of Corporate Vision**

- We will be primarily a manufacturer and provider of products and services to our customers which are of high quality and provide overall value for their investment.
- We will be noted for the delivery of these products and services on a timely basis.
- We will make use of advanced technology where practical and economical.
- The highest standards for material selection appropriate to the product / service will be maintained.
- We will strive to provide a work environment of integrity, respect and dignity for employees and all who come in contact with our business.
- Employees will be recruited and maintained who are creative, technically competent and productivity oriented.
- Management systems and processes will be developed and maintained which emphasize team work, a high level of quality assurance and flexibility.
- We will be a profitable company and distribute these assets in fair and equitable ways after sufficient reinvestment for necessary long-term company growth.
- We will be responsible to the environment and to the communities within which we do business.
- We will diversify into various markets and product lines in order to leverage our expertise, balance our work demands, provide new opportunities for growth and hedge against downturns in any one industry.



## **Atlanta Attachment Company**

Innovative Technology for the Sewn Products Industry Worldwide

#### **Change Notice:**

All content contained herein is subject to change without notice. Atlanta Attachment Company reserves the right to make changes, modifications, additions, corrections or deletions. Atlanta Attachment Company may terminate, change, suspend or discontinue any product in this catalog, including the availability of any products, at any time. Every effort is made to keep products up-to-date but due to the nature of printed media, changes may only be available on-line or by contacting your sales representative.

All materials contained herein are additionally protected by United States copyright law and may not be used, disclosed, reproduced, distributed, published or sold without the express written consent of Atlanta Attachment, which consent may be withheld in Atlanta Attachment's sole discretion. You may not alter or remove any copyright, trademark or other notice from copies of these materials.

Atlanta Attachment Company, Atlanta Parts Depot, Sudden Service, Sewing Automation, individually and when used in combination are registered trademarks of Atlanta Attachment Company. AAC is a division of HSM.

© 2019 Atlanta Attachment Company. All rights reserved.





## **Tee Shirts**

PAGE	MODEL	DESCRIPTION
2	211E	Automatic Two-Needle Coverstitch Hemmer
3	211M	Semi-Automatic Two-Needle Coverstitch Hemmer
5	215	Automatic Blind-stitch Sleeve Hemmer (Sleeves/Pockets)
6	217	Automatic Blind-stitch Sleeve Hemmer (Bodies)
8	411	Automatic Hemmer/Seamer
11	996	Automatic Tee Shirt & Turtleneck Collar Workstation
15	1278-8	Automatic Coverstitch Bottom Hemmer
17	1354-950	Thermo-Label Transfer
20	1996	Automatic, Collar & Waistband Workstation
24	AP26M	Semi-Automatic Sleeve Closing Workstation
25	AP263	Automatic Short Sleeve Closing Workstation
33	273-37	Circular Collar Setting and Taping
39	1279	Circular Guiding Attachment
40	1289	Automatic Circular Collar Loading Rollers
46	3361K	Shoulder-to-Shoulder Taping Attachment with Cutter
47	AP22E4	Shirt Collar Set & Tape
48	AP26S	Automatic Backlatch System

## Placket Golf Shirts PAGE MODEL DESCRIPTION

AGE	WODEL	DESCRIPTION
4	213E	Automatic Two-Needle Hemming, Sleeves, and Bottoms
6	217	Automatic Blind-stitch Sleeve Hemmer (Bodies)
8	411	Automatic Hemmer/Seamer
9	981	Automatic Placket Fusing, Cutting, and Stacking
10	982	Automatic Placket Setting
15	1278-8	Automatic Coverstitch Bottom Hemmer
16	1353LFHL	Large Field Label Tacker
17	1354-950	Thermo-Label Transfer
24	AP26M	Semi-Automatic Sleeve Closing Workstation
25	AP263	Automatic Short Sleeve Closing Workstation
32	273-4	Fashion Collar Setting and Taping
45	1907A	Placket Shirt Collar Set & Tape
47	AP22E4	Shirt Collar Set & Tape
48	AP26S	Automatic Backlatch System



ii

## Sweat Shirts

MODEL	DESCRIPTION
996	Automatic Tee Shirt & Turtleneck Collar Workstation
997C	Automatic Cuff
1278-6	Automatic Rib Knit Band Setting
1353LFHL	Large Field Label Tacker
1354-950	Thermo-Label Transfer
1996	Automatic, Collar & Waistband Workstation
AP23	Automatic Rib Knit Cuff Setting Station
AP264	Automatic Long Sleeve Closing Workstation
AP264T	Automatic Long Sleeve Close and Turn Workstation
1279	Circular Guiding Attachment
1289	Automatic Circular Collar Loading Rollers
AP22E4	Shirt Collar Set & Tape
AP26S	Automatic Backlatch System
	996 997C 1278-6 1353LFHL 1354-950 1996 AP23 AP264 AP264T 1279 1289 AP22E4







Hoc	Hooded Sweat Shirts					
PAGE	MODEL	DESCRIPTION				
12	997C	Automatic Cuff				
14	1278-6	Automatic Rib Knit Band Setting				
16	1353LFHL	Large Field Label Tacker				
17	1354-950	Thermo-Label Transfer				
21	3800P	Automatic Set-In Pocket Workstation				
22	AP23	Automatic Rib Knit Cuff Setting Station				
23	AP24	Automatic Rib Knit Leg Cuff Setting Station				
26	AP264	Automatic Long Sleeve Closing Workstation				
27	AP264T	Automatic Long Sleeve Close and Turn Workstation				
28	AP266	Automatic Leg Closing Workstation				
35	350-25	Clean Finish Elastic Waistband Spiral Fold				
38	1278-4	Circular Clean Finish Waistband Station				
39	1279	Circular Guiding Attachment				
44	1800P	Programmable Center Knife Gauge Set				
47	AP22E4	Shirt Collar Set & Tape				
48	AP26S	Automatic Backlatch System				

## **Sweat Pants & Shorts**

2		-
		-2
	in the second	

PAGE	MODEL	DESCRIPTION
7	350-50	Automatic Clean Finish Elastic Waistband Station
16	1353LFHL	Large Field Label Tacker
17	1354-950	Thermo-Label Transfer
18	1536A	Automatic Leg Elastic Hemming Station
21	3800P	Automatic Set-In Pocket Workstation
23	AP24	Automatic Rib Knit Leg Cuff Setting Station
28	AP266	Automatic Leg Closing Workstation
34	350-12	Clean Finish Elastic Waistband Station
35	350-25	Clean Finish Elastic Waistband Spiral Fold
38	1278-4	Circular Clean Finish Waistband Station
44	1800P	Programmable Center Knife Gauge Set
48	AP26S	Automatic Backlatch System
49	AP28	Electronic Metering

## Folders, Attachments, and **Other Equipment**



#### PAGE MODEL DESCRIPTION 13 1100 Automatic Pant Leg Panel Serger 19 1987 Automatic Waistband Station 29 JA042 Velcro Feeder 36 425-14E Spot Elastic Waistband 41-42 1325 High Speed Intermittent Rufflers 43 1375 Vibrating Binder 49 **AP28** Electronic Metering Programmable Cutter - Caps 50 AT112 51 AT116K Programmable Fast Action Knife 52 AT116L Programmable Jeans Front Pocket Taping System 53 AT140 Center Cut-Apart for Stripes Walker Tape Feeder 54 WW22 Folders & Attachments 55 56 Gauge Sets 4059 Pedals 57 58 Pullers \_ 59 Stands & Tables PT-2000 60 Serial Bus Control System 61 **HSV**iew Live Inventory Management 62-63 Bytetime Shop Floor Control 64-67 APD Parts







## WORKSTATIONS

PAGE	MODEL	DESCRIPTION	TEE SHIRTS	PLACKET SHIRT	SWEAT SHIRT	HOODED Sweat Shirt	SWEAT PANTS & SHORTS	OTHER
2	211E	Automatic Two-Needle Coverstitch Hemmer						
3	211M	Semi-Automatic Two-Needle Coverstitch Hemmer						
4	213E	Automatic Two-Needle Hemming, Sleeves, and Bottoms						
5	215	Automatic Blind-stitch Sleeve Hemmer (Sleeves/Pockets)						
6	217	Automatic Blind-stitch Sleeve Hemmer (Bodies)						
7	350-50	Automatic Clean Finish Elastic Waistband Station						
8	411	Automatic Hemmer/Seamer						
9	981	Automatic Placket Fusing, Cutting, and Stacking						
10	982	Automatic Placket Setting						
11	996	Automatic Tee Shirt & Turtleneck Collar Workstation						
12	997C	Automatic Cuff						
13	1100	Automatic Pant Leg Panel Serger						
14	1278-6	Automatic Rib Knit Band Setting						
15	1278-8	Automatic Coverstitch Bottom Hemmer						
16	1353LFHL	Large Field Label Tacker						
17	1354-950	Thermo-Label Transfer Machine						
18	1536A	Automatic Leg Elastic Hemming Station						
19	1987	Automatic Waistband Station						
20	1996	Automatic Collar & Waistband Workstation						
21	3800P	Automatic Set-In Pocket Workstation						
22	AP23	Automatic Rib Knit Cuff Setting Station						
23	AP24	Automatic Rib Knit Leg Cuff Setting Station						
24	AP26M	Semi-Automatic Sleeve Closing Workstation						
25	AP263	Automatic Short Sleeve Closing Workstation						
26	AP264	Automatic Long Sleeve Closing Workstation						
27	AP264T	Automatic Long Sleeve Close and Turn Workstation						
28	AP266	Automatic Leg Closing Workstation						
29	JA042	Velcro Feeder						




## **ATTACHMENTS & OTHER**

PAGE	MODEL		TEE SHIRTS	PLACKET Shirt	SWEAT SHIRT	HOODED Sweat Shirt	SWEAT PANTS & SHORTS	OTHER
32	273-4	Fashion Collar Setting and Taping						
33	273-37	Circular Collar Setting and Taping						
34	350-12	Clean Finish Elastic Waistband Station						
35	350-25	Clean Finish Elastic Waistband Spiral Fold						
36	425-14E	Spot Elastic Waistband						
37	987	Air Guided Hemmer						
38	1278-4	Circular Clean Finish Waistband Station						
39	1279	Circular Guiding Attachment						
40	1289	Automatic Circular Collar Loading Rollers						
41-42	1325	Rufflers						
43	1375	Vibrating Binder						
44	1800P	Programmable Center Knife Gauge Set						
45	1907A	Placket Shirt Collar Set & Tape						
46	3361K	Shoulder-to-Shoulder Taping Attachment with Cutter						
47	AP22E4	Shirt Collar Set & Tape						
48	AP26S	Automatic Backlatch System						
49	AP28	Electronic Metering						
50	AT112	Programmable Cutter - Caps						
51	AT116K	Programmable Fast Action Knife						
52	AT116L	Programmable Jeans Front Pocket Taping System						
53	AT140	Center Cut-Apart for Stripes						
54	WW22	Walker Tape Feeder						
55		Folders & Attachments						
56		Gauge Sets						
57	4059	Pedals						
58		Pullers						
59		Stands & Tables						
60	PT-2000	Serial Bus Control System						
61	HSView	Live Inventory Management						
62-63	Bytetime	Shop Floor Control						
64-67	APD	Parts						

# **SEWING WORKSTATIONS**





## **211E**

TEE PLACKET SHIRTS SHIRT

Images may include options.

SWEAT

SHIRT

ATTACHMENTS & OTHER **OTHER EQUIP** 

WORKSTATION

Automatic Two-Needle **Coverstitch Hemmer** 

#### **Sleeves and Pockets**

- Patented Serial Bus Control System
- Decorative trim may be added to any . hem style\*
- Electronic sleeve edge guiding . system (option)
- Independent sleeve edge trimmer
- Top & bottom coverstitch (option)
- Electronic controls with DC drive • motor

#### DESCRIPTION

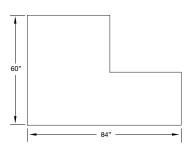
An electronically controlled workstation consisting of a conveyorized downturn hemming system with two or three needle bottom and/or top coverstitch sewing head, electronic motor, automatic edge trimmer, cut apart with stacker and selfcontained waste disposal.

#### **OPERATION**

The operator places parts to an edge guide and initiates sewing. The unit will continue sewing as long as parts are placed on the conveyor. The sew cycle will automatically stop if the operator fails to continue the loading process. Thread savings is achieved as a result of the machine not sewing when the distance between the parts becomes excessive.

#### **OPTIONS**

- 2211-EG2 Edge guiding system
- 2211PKIT01 Pocket loading station
- 211-KIT01 Thread handling
- 311-006B Fold in half stacker •



Footprint

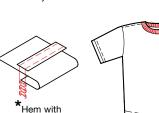




Imitation Cuff w/Top & Bottom Cover (Patented)



Cover



Decorative Trim

==

1950

built

SPECIFICATIONS	
Voltage (v/ph/hz)	220v 1ph
Current (amps)	5
Air pressure (psi)	90
Air consumption (cfm)	19
Shipping weight (lbs)	1300
Shipping dimensions (w/l/h, inch)	106 x 60 x 65

#### PRODUCTION Pieces per hour

Depending on material and size of parts

## www.atlatt.com • sales@atlatt.com



Atlanta Attachment Company

PATENTS: Our equipment may be covered by one or more patents. Please go to the following web page for an up-to-date patent list: www.atlatt.com/patents.php © 2018 Atlanta Attachment Co. 19151080719 362 Industrial Park Drive Lawrenceville, GA 30046 USA

+1 (770) 963-7369 • FAX +1 (770) 963-7641

The Company that Sudden Service

## **211M**

TEE PLACKET SHIRTS SHIRT

HOODED SWEAT SWEAT PANTS & SHIRT SHORTS

SWEAT

SHIRT

OTHER

ATTACHMENTS & **OTHER EQUIP** WORKSTATION

Images may include options

#### Semi-automatic **Two-Needle Sleeve Hemmer**

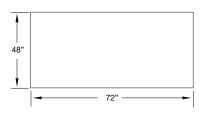
- Low Cost •
- Simple to Operate
- Easy to Maintain
- Coverstitch does not ravel back
- Quality flat hems No twist or roping
- Sewing head with top feed
- Two-or-three needle sewing head
- Sewing head with top feed and • under-trimmer
- Sewing head with thread under-trimmer
- Auto Stacker
- Sewing head with puller and thread impact cutter
- Top coverstitch
- Two or three needle
- Electronic DC Motor

#### **OPERATION**

The operator loads the sleeve under the presser foot. The machine starts and hems the sleeve. After hemming, the sleeve may be left in a chain or the thread can be cut and the sleeve stacked.

#### **OPTIONS**

- 0211-300 Folder assembly 211M
- ٠ 211-KIT03 Thread tension release
- 211MKIT01 Vacuum chain remover
- 191297C AAC, Blow gun & light
- SP211M Spare parts kit •



Footprint

## www.atlatt.com • sales@atlatt.com



### Atlanta Attachment Company

PATENTS: Our equipment may be covered by one or more patents. Please go to the following web page for an up-to-date patent list: www.atlatt.com/patents.php © 2018 Atlanta Attachment Co. 19151080719 362 Industrial Park Drive Lawrenceville, GA 30046 USA +1 (770) 963-7369 • FAX +1 (770) 963-7641 The Company that Sudden Service built

3

125





SPECIFICATIONS	
Voltage (v/ph/hz)	220v 1ph
Current (amps)	5
Air pressure (psi)	90
Air consumption (cfm)	19
Shipping weight (lbs)	950
Shipping dimensions (w/l/h, inch)	60 x 62 x 60

#### PRODUCTION Pieces per hour

Depending on material and size of parts

## **213E**

TEE PLACKET Shirts Shirt HOODED SWEAT SWEAT PANTS & SHIRT SHORTS

SWEAT

SHIRT

ATTACHMENTS & OTHER OTHER EQUIP

P WORKSTATION

Images may include options.

#### Automatic Two-Needle Hemmer

#### **Sleeves and Bottoms**

An electronically controlled workstation consisting of a conveyorized downturn hemming apparatus with two-or-three needle bottom and/or top coverstitch sewing head, electronic motor, automatic edge trim and cut apart, and self-contained waste disposal.

#### Sleeves • Bottoms

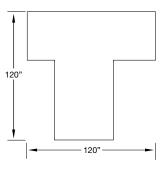
- Patented Serial Bus Control System
- DC electronic motor & controls
- Reliable edge trimmer
- Fold-in-half & stack or stack only
- Stacker & return conveyor for bottom hemming available
- Optional imitation cuff attachment (patented)

#### OPERATION

The operator places parts to an edge guide and initiates sewing. The unit will continue sewing as long as parts are placed on the conveyor within a specific distance. The sew cycle will stop if the operator fails to position the next part.

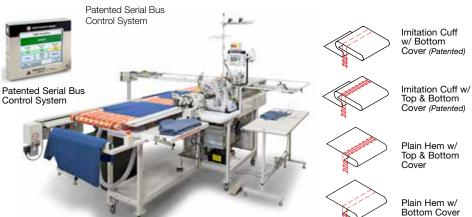
#### OPTIONS

- 2211-EG3 Edge guiding system
- 2211PKIT01 Pocket loading station
- 211-KIT01 Thread handling
- 311-006B Fold in half stacker
- 311-5A Top cover 3 needles



Footprint





SPECIFICATIONS	
Voltage (v/ph/hz)	220v 1ph
Current (amps)	5
Air pressure (psi)	90
Air consumption (cfm)	21
Shipping weight (lbs)	1700
Shipping dimensions (w/l/h, inch	132 x 72 x 65
PRODUCTION	
Sleeves per hour	1950
Bottoms per hour	1245

Depending on material and size of parts

## www.atlatt.com • sales@atlatt.com



## Atlanta Attachment Companv

 PATENTS:
 Our equipment may be covered by one or more patents.

 Please go to the following web page for an up-to-date patent list:
 www.atlatt.com/patents.php

 © 2018 Atlanta Atlachment Co.
 19151080719

The Company that Sudden Service• built SWEAT

SHIRT

WORKSTATION

Patented Serial Bus Control System

Images may include options.

#### Automatic Blindstitch Sleeve Hemmer

#### **Sleeves & Pockets**

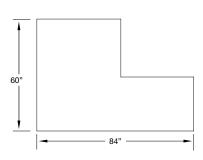
An electronically controlled workstation consisting of a conveyorized upturn hemming apparatus with two-or-three thread overlock sewing head, electronic motor, automatic edge trim and cut apart, and self-contained waste disposal.

#### OPERATION

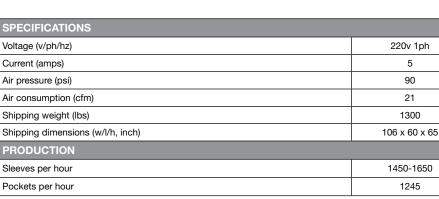
The operator places parts to an edge guide and initiates sewing. The unit will continue sewing as long as parts are placed on the conveyor within a specific distance. The sew cycle will stop if the operator fails to position the next part.

#### OPTIONS

- **2211-EG3** Edge guiding system
- 2211PKIT01 Pocket loading station
- **311-006B** Fold in half stacker



Footprint



Depending on material and size of parts

## www.atlatt.com • sales@atlatt.com



## Atlanta Attachment Company

 PATENTS: Our equipment may be covered by one or more patents.

 Please go to the following web page for an up-to-date patent list: www.atlatt.com/patents.php

 © 2018 Atlanta Atlachment Co.
 19151080719

362 Industrial Park Drive Lawrenceville, GA 30046 USA +1 (770) 963-7369 • FAX +1 (770) 963-7641 The Company that Sudden Service

5

PLACKET TEE SHIRTS SHIRT

SWEAT

SHIRT

HOODED SWEAT SWEAT PANTS & SHIRT SHORTS

OTHER

ATTACHMENTS & OTHER EQUIP WORKSTATION

Images may include options.

#### **Automatic Blindstitch Sleeve** Hemmer

#### Shirt Bodies and Sleeves

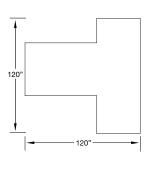
An electronically controlled workstation consisting of a conveyorized upturn hemming apparatus with two-or-three thread overlock sewing head, electronic motor, automatic edge trim and cut apart, and self-contained waste disposal.

#### **OPERATION**

The operator places parts to an edge guide and initiates sewing. The unit will continue sewing as long as parts are placed on the conveyor within a specific distance. The sew cycle will stop if the operator fails to position the next part.

#### **OPTIONS**

- 2211-EG3 Edge guiding system •
- 2211PKIT01 Pocket loading station
- 311-006B - Fold in half stacker



Footprint



SPECIFICATIONS	
Voltage (v/ph/hz)	220v 1ph
Current (amps)	5
Air pressure (psi)	90
Air consumption (cfm)	21
Shipping weight (lbs)	1300
Shipping dimensions (w/l/h, inch)	106 x 60 x 65
PRODUCTION	
Sleeves per hour	1450-1650
Pockets per hour	1245

Depending on material and size of parts

362 Industrial Park Drive

Lawrenceville, GA 30046 USA

+1 (770) 963-7369 • FAX +1 (770) 963-7641

## www.atlatt.com • sales@atlatt.com



#### Atlanta Attachment Company The Company that

Sudden Service

built

PATENTS: Our equipment may be covered by one or more patents. Please go to the following web page for an up-to-date patent list: www.atlatt.com/patents.php © 2018 Atlanta Attachment Co. 19151080719

## 350-50

#### TEE PLACKET Shirts shirt

HOODED Sweat Sweat Shirt Shirt SWEAT PANTS & SHORTS OTHER ATTACHMENTS & Other Equip Workstation

Images may include options.

#### Automatic Clean Finish Elastic Waistband Workstation

- Tunnel Elastic
- Deskills difficult operation
- Auto start-stop
- Auto cut apart
- Automatic fold-in-half stacker
- Parts ready for next operation
- DC electronic motor & microprocessor controls
- Electronic elastic metering
- Automatic piece counter

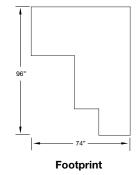
#### DESCRIPTION

An electro-pneumatic clean finish waistband station consisting of a multineedle sewing machine, motor, stand, spiral elastic guide, pneumatic knife (for cut apart) and variable speed conveyor with electronic metering device and fold-in-half stacker.

#### OPERATION

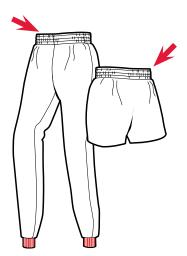
The operator presents the flat garment to the edge guide and into the spiral folder. An electric eye senses the leading edge and starts the sew cycle. The operator holds the garment against the edge guide until completely into the folder. The electric eye senses the trailing edge and stops the sew cycle leaving the proper spacing for the next garment to eliminate waste. The operator then picks up the next garment and repeats. The conveyor will carry pieces to the knife for automatic cut apart and then to the rear fold-in-half stacker. This unit sews and cuts garments apart then folds the garment in half for the side seam operation.

#### (Special gauge parts are available)









SPECIFICATIONS	
Voltage (v/ph/hz)	220v 1ph
Current (amps)	5
Air pressure (psi)	90
Air consumption (cfm)	10
PRODUCTION	
Pieces per hour	600

Depending on material and size of parts

### www.atlatt.com • sales@atlatt.com



## Atlanta Attachment Company

 PATENTS: Our equipment may be covered by one or more patents.

 Please go to the following web page for an up-to-date patent list: www.atlatt.com/patents.php

 © 2018 Atlanta Attachment Co.
 19151080719

362 Industrial Park Drive Lawrenceville, GA 30046 USA +1 (770) 963-7369 • FAX +1 (770) 963-7641 The Company that Sudden Service

7

## **411**F

PLACKET TEE SHIRTS SHIRT

HOODED SWEAT SWEAT PANTS & SHIRT SHORTS

SWEAT

SHIRT

ATTACHMENTS & OTHER EQUIP OTHER

WORKSTATION

Images may include options.

### **Automatic Hemmer/Seamer**

An electronically controlled automatic workstation consisting of a conveyorized hemming system, fold-in-half station, a closing station with automatic backlatch and a programmable indexing stacker.

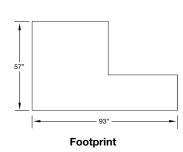
- Patented Serial Bus Control System ٠
- DC electronic motor
- Combines hemming and closing operations with auto backlatch
- Sews 100% cotton thread max RPM
- Plain hem or imitation collarette style (patented)
- "No tool" adjustments by operator
- Auto indexing stacker •
- Computerized soft touch control system •
- Adjustable transfer station for closing straight or contour seams
- Unique automatic fold-in-half system allows sleeves to be overlapped during sew cycle, increasing production
- Self-contained waste removal system
- Operator and technician friendly for • easy adjustments and maintenance

#### **OPERATION**

The operator places parts to an edge guide, initiates the sewing cycle and continues loading. The sleeves are automatically trimmed, folded, hemmed, folded in half, transported to closer, backlatched, closed and stacked. Stacker indexing is accomplished through programming of the number of sleeves in a bundle.

#### **OPTIONS**

- 2211-EG1 Active Edge Guide
- 311-5A Top cover 3 needles







==



Fold-in-half station and closing stations



Patented Serial Bus Control System

SPECIFICATIONS	
Voltage (v/ph/hz)	220v 1ph
Current (amps)	15
Air pressure (psi)	90
Air consumption (cfm)	25
Shipping weight (lbs)	1950
Shipping dimensions (w/l/h, inch)	106 x 65 x 67
PRODUCTION / PRODUCCIÓN	
Pieces per hour	1950 hemmed & closed

Depending on material and size of parts

362 Industrial Park Drive

### www.atlatt.com • sales@atlatt.com



Atlanta Attachment Company The Company that

PATENTS: Our equipment may be covered by one or more patents. Please go to the following web page for an up-to-date patent list: www.atlatt.com/patents.php © 2018 Atlanta Attachment Co. 19151080719

Lawrenceville, GA 30046 USA

+1 (770) 963-7369 • FAX +1 (770) 963-7641

Sudden Service built

TEE PLACKET SHIRTS SHIRT

HOODED SWEAT SWEAT PANTS & SHIRT SHORTS

SWEAT

SHIRT

ATTACHMENTS OTHER **OTHER EQUIP** 

&

WORKSTATION

Images may include options.

### Automatic Placket Fusing, **Cutting and Stacking**

An adjustable, easy to load, placket attachment utilizing a fusing machine that has both top and bottom heating elements for faster belt speed, an automatic cutter, stacker, and counter.

- Plackets may be individually cut or roll fed ٠
- Simple, easy to adjust placket attachment
- Upper and lower heating elements for
- faster belt speed Automatic cool-down cycle
- Cutter automatically cuts plackets to correct length, counts, stacks, and discards waste
- Modular design
- Modules may be purchased separately
- Use pre-slotted or plain interlining
- Plain lining slit automatically •

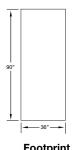
#### **OPERATION**

When using a roll feed placket, the operator loads a roll of fusing and a roll of placket material, presses the start button, and the stacker continues to run until the desired number of plackets is reached.

When using individually cut plackets, the operator loads a roll of fusing and hand loads the plackets. The fused plackets are automatically cut to the correct length, counted, stacked and the waste is cut away. The plackets are indexed when the desired quantity is reached for each stack. The automatic cutter/stacker requires no additional attention.

#### **OPTIONS**

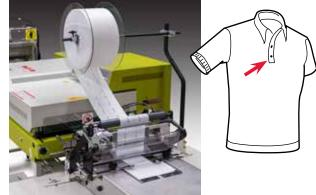
All modules may be purchased separately.



Footprint







SPECIFICATIONS	
Voltage (v/ph/hz)	220v 1ph
Current (amps)	25
Air pressure (psi)	90
Air consumption (cfm)	10
Shipping weight (lbs)	800
Shipping dimensions (w/l/h, inch)	72 x 62 x 60
PRODUCTION	
Pieces per hour - individually fed packets	1410
Pieces per hour - continuously fed packets	2220

Depending on material and size of parts

## www.atlatt.com • sales@atlatt.com



## Atlanta Attachment Company

The Company that

PATENTS: Our equipment may be covered by one or more patents. Please go to the following web page for an up-to-date patent list: www.atlatt.com/patents.php © 2018 Atlanta Attachment Co. 19151080719 362 Industrial Park Drive Lawrenceville, GA 30046 USA +1 (770) 963-7369 • FAX +1 (770) 963-7641

Sudden Service built

9

HOODED SWEAT SWEAT PANTS & SHIRT SHORTS

SWEAT

SHIRT

ATTACHMENTS & OTHER OTHER EQUIP

QUIP WORKSTATION

Images may include options.

### **Automatic Placket Setting**

- 1/8" needle gauge ensures quality
- Wider needle gages available for old style
   plackets
- Loads from either side
- Programmable center knife
- Patented Serial Bus Control System
- Self-diagnostic software
- Knife operates independent of sewing head
- Laser alignment lights
- Automatic repair mode for thread breaks
- Sews, slits, and backtacks
- Auto-Stacker with easy unload feature
- Bobbin thread monitor
- Sizes: Small to XXXL
- Simple to operate and maintain

#### OPERATION

The operator places the shirt front and placket precisely with laser lights. Garment transfers to sewing position and sewing cycle begins automatically. After sewing, thread is cut and garment is automatically stacked. Should the thread break, the machine stops, backtacks to facilitate the repair, and eliminates the need to repair off line.

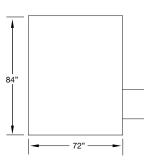






Patented Serial Bus Control System





Footprint

SPECIFICATIONS	
Voltage (v/ph/hz)	220v 1ph
Current (amps)	10
Air pressure (psi)	90
Air consumption (cfm)	10
Shipping weight (lbs)	1300
Shipping dimensions (w/l/h, inch)	96 x 72 x 63
PRODUCTION	
Pieces per hour	360

Depending on material and size of parts

362 Industrial Park Drive

Lawrenceville, GA 30046 USA

+1 (770) 963-7369 • FAX +1 (770) 963-7641

### www.atlatt.com • sales@atlatt.com



Atlanta Attachment Company The Company that

Sudden Service

built

PATENTS: Our equipment may be covered by one or more patents. Please go to the following web page for an up-to-date patent list: www.atlatt.com/patents.php © 2018 Atlanta Atlachment Co. 19151080719 10

TEE PLACKET Shirts Shirt HOODED SWEAT SWEAT PANTS & SHIRT SHORTS

SWEAT

SHIRT

ATTACHMENTS & OTHER OTHER EQUIP

UIP WORKSTATION

Images may include options.

#### Automatic Tee Shirt & Turtleneck Collar machine

- Patented Serial Bus Control System with self-diagnostic software
- Cuts single or dual, rolled or festooned material
- Auto-indexing stacker tray
- 1" to 24" cut length
- Auto-stop
- Easy size adjustment

#### DESCRIPTION

A fully automatic rib knit collar workstation, utilizing a programmable microprocessor with touch screen for operator input and style recall. The self-diagnostic software prompts the operator or technician to quickly identify a problem.


#### OPERATION

The rib knit collar material may be tubular or pre-seamed utilizing the optional sewing module. After loading, the operation is fully automatic. This workstation may be programmable to produce a predetermined style or quantity of collars.





Patented Serial Bus Control System



SPECIFICATIONS	
Voltage (v/ph/hz)	220v 1ph
Current (amps)	5
Air pressure (psi)	90
Air consumption (cfm)	10
Shipping weight (lbs)	1100
Shipping dimensions (w/l/h, inch)	96 x 55 x 60
PRODUCTION	
Pieces per hour	4440

Depending on material and size of parts

### www.atlatt.com • sales@atlatt.com



## Atlanta Attachment Company

 PATENTS: Our equipment may be covered by one or more patents.

 Please go to the following web page for an up-to-date patent list: www.atlatt.com/patents.php

 © 2018 Atlanta Attachment Co.
 19151080719

362 Industrial Park Drive Lawrenceville, GA 30046 USA +1 (770) 963-7369 • FAX +1 (770) 963-7641 The Company that **Sudden Service** 

built

11

ATTACHMENTS & **OTHER EQUIP** WORKSTATION

OTHER

### **Automatic Cuff Machine**

A fully automatic rib knit cuff workstation, utilizing a programmable microprocessor with touch screen for operator input and style recall. The self-diagnostic software prompts the operator or technician to quickly identify a problem.


- 30 Rib knit cuffs cut, folded, and counted per minute
- Tubular or with seams ٠
- Touch screen stores up to 25 styles •
- Select the language of your choice
- Fully automatic operation after loading
- Microprocessor controls
- Self-diagnostic software •

#### **OPERATION**

The rib knit cuff material may be tubular or pre-seamed utilizing the optional sewing module. After loading, the operation is fully automatic. This workstation may be programmable to produce a predetermined style or quantity of cuffs.

#### **OPTIONS**

997S - Automatic seamer module



Footprint



Patented Serial Bus Control System

SPECIFICATIONS	
Voltage (v/ph/hz)	220v 1ph
Current (amps)	5
Air pressure (psi)	90
Air consumption (cfm)	10
Shipping weight (lbs)	1200
Shipping dimensions (w/l/h, inch)	96 x 60 x 65
PRODUCTION	
Pieces per hour* / Piezas por hora*	1800

Depending on material and size of parts

### www.atlatt.com • sales@atlatt.com



## Atlanta Attachment Company

PATENTS: Our equipment may be covered by one or more patents. Please go to the following web page for an up-to-date patent list: www.atlatt.com/patents.php © 2018 Atlanta Attachment Co. 19151080719 The Company that Sudden Service

built

HOODED SWEAT SWEAT PANTS & SHIRT SHORTS ATTACHMENTS & Other Equip Workstation

OTHER

Images may include options.

### Automatic Panel Serger

- Patented Serial Bus Control System
- Programmable to sew 3 or 4 sides
- Easy access to sewing head
- Space saving design
- Stitch condensing at the corners
- Automatic start
- Automatic stacking
- Operator can run multiple machines
- Electric/pneumatic lockout-tag
- Electronic DC Motor
- Programmable repair cycle

#### DESCRIPTION

A fully automatic panel serging workstation, utilizing a programmable microprocessor with touch screen for operator input and style recall. The self-diagnostic software prompts the operator or technician to quickly identify a problem.

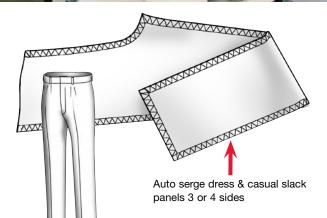
#### OPERATION

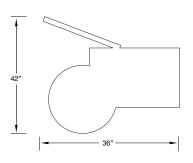
The operator simply loads the pants panel in the 1100 and sewing starts automatically. Stacking is automatic which allows the operator to load multiple machines. One operator can load up to 5 machines.





Patented Serial Bus Control System





Footprint

220v 1ph	
12	
90	
12	
650	
48 x 48 x 60	
PRODUCTION	
230-235	

Depending on material and size of parts, one operator can maintain multiple workstations, up to 5

## www.atlatt.com • sales@atlatt.com



Atlanta Attachment Company

 PATENTS: Our equipment may be covered by one or more patents.

 Please go to the following web page for an up-to-date patent list: www.atlatt.com/patents.php

 © 2018 Atlanta Atlachment Co.
 19151080719

362 Industrial Park Drive Lawrenceville, GA 30046 USA +1 (770) 963-7369 • FAX +1 (770) 963-7641

13

## **1278-6**

TEE PLACKET Shirts Shirt HOODED Sweat Shirt

SWEAT

SHIRT

SWEAT PANTS & SHORTS OTHER ATTACHMENTS & Other Equip Workstation

Images may include options

#### Automatic Rib Knit Band Setting

## Shirt and Band May Be Tubular or with Side Seams


- DC electronic motor & microprocessor controls
- Tandem operation
- Reduces ergonomic risk
- Minimizes fabric waste
- Uniform gathering
- Dual electronic active edge guiding system for band & body
- Automatic stack
- Increased production
- Piece counter
- Yamato AZ8403, Juki, Pegasus

#### DESCRIPTION

An automatic workstation for sewing circular rib knit bottom bands on sweat shirts. This unit incorporates a cylinder arm overlock sewing head with vacuum thread trimmer, electronic controls, dual electronic active edge guiding system for band and body, and pneumatic expansion rollers with automatic stacker.

#### OPERATION

The operator folds the circular rib knit piece in half to form a band and places it over the expansion guide rollers. The rollers automatically expand for loading the body. The body is loaded over the rollers and band and a touch of the start sensor expands the rollers to sew position and indexes the parts under the presser foot and sew cycle begins. The operator is free to load a second machine. When the finished seam is sensed, the parts are oversewn a predetermined distance, thread chain is cut, and the part is automatically stacked.



SPECIFICATIONS Voltage (v/ph/hz) 220v 1ph 6 Current (amps) Air pressure (psi) 90 Air consumption (cfm) 23 Shipping weight (lbs) 890 Shipping dimensions (w/l/h, inch) 60 x 54 x 60 PRODUCTION 510 Pieces per hour

Depending on material and size of parts

## www.atlatt.com • sales@atlatt.com



## Atlanta Attachment Company

PATENTS: Our equipment may be covered by one or more patents. Please go to the following web page for an up-to-date patent list: www.atlatt.com/patents.php © 2018 Atlanta Atlachment Co. 19151080719 14 The Company that Sudden Service built





## **1278-8**

TEE PLACKET SHIRTS SHIRT HOODED SWEAT SWEAT PANTS & SHIRT SHORTS

SWEAT

SHIRT

ATTACHMENTS & OTHER OTHER EQUIP

P WORKSTATION

Images may include options.

#### Automatic Coverstitch Bottom Hemmer

## Shirts may be tubular or with side seams

- Patented Serial Bus Control System
- Shirt may be hemmed first or last operation
- Tandem operation
- Automatic size control
- · Perfectly aligned over-sew
- Electronic active edge guiding system
- 100% cotton thread max RPM

#### DESCRIPTION

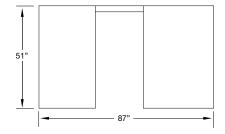
An electronically controlled workstation for hemming circular shirt bottoms. This unit incorporates a two-needle coverstitch sewing head with an optional left-hand knife with electro-pneumatic expansion rollers for size control, a state-of-the-art edge guiding system, a fabric folding system, and an automatic stacker.

#### OPERATION

A tubular or side-seamed body is loaded over the expansion rollers. When loaded, the rollers expand to the proper tension, indexes the shirt under the presser foot, and the sewing cycle is initiated. The operator is free to load a second station. The finished hem is sensed and perfectly oversewn (with stitch-condensing if desired). The threads are trimmed and the garment is automatically stacked.

#### OPTIONS

Stitch condenser Left-hand knife Top or bottom coverstitch Flip seam device Side seam recognition



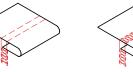
Footprint











Plain Hem w/Bottom Cover Plain Hem w/Top & Bottom Cover

SPECIFICATIONS	
Voltage (v/ph/hz)	220v 1ph
Current (amps)	6.5
Air pressure (psi)	90
Air consumption (cfm)	15
Shipping weight (lbs)	890
Shipping dimensions (w/l/h, inch)	60 x 54 x 60
PRODUCTION	
Pieces per hour	660

Depending on material and size of parts, based on tandem setup

### www.atlatt.com • sales@atlatt.com



#### Atlanta Attachment Company The Company that

Sudden Service

 PATENTS: Our equipment may be covered by one or more patents.

 Please go to the following web page for an up-to-date patent list: www.atlatt.com/patents.php

 © 2018 Atlanta Attachment Co.
 19151080719

362 Industrial Park Drive Lawrenceville, GA 30046 USA +1 (770) 963-7369 • FAX +1 (770) 963-7641

built

## 1353LFHL

TEE PLACKET SHIRTS SHIRT

SWEAT

SHIRT

HOODED SWEAT SWEAT PANTS & SHIRT SHORTS ATTACHMENTS & Other Equip Workstation

Images may include options.

### Large Field Label Tacker

- Extra Large Sewing Field 78" x 40"
- Tooling recognition (bar code) with automatic pattern selection
- Touch Screen Operation
- Can be programmed directly by way of the touchscreen on board the machine, but also through PC software which allows for greater detail control with expanded features and import options
- Depending on tooling, labels or handles can be positioned on top of the border and sewn in place. In some cases, items such as labels can be sewn with the item below the border.
- Maximum storage of 200 different patterns
- Gear belt transmission of the sewing carriage for smooth, controlled, operation.
- Quiet operation and simple maintenance.
- Precision drive with AC Servo control for positioning accuracy
- Heavy Duty Thread trimming system
   with Large Capacity bobbin



OTHER



SPECIFICATIONS / ESPECIFICACIONES	
Max sewing speed (rpm) / Max velocidad de costura (rpm)	2,500
Factory preset speed (rpm) / Velocidad de fábrica (rpm)	1,800
Needle system / Sistema de aguja	SN135X1722
Needle size / Tamaño de aguja	22-130
Sewing field (cm) / Campo de costura (cm)	200 x 100
Weight of material / Tipo de material	LIGHT / MEDIUM
Voltage (v/ph/hz) / Voltaje (v/ph/hz)	220 1P 60HZ
Power (watts) / Amperaje (watts)	1,400
Motor type / Tipo de motor	Servo
Air pressure (psi) / Presión de aire (psi)	80
Air consumption (cfm) / Consumo de aire (cfm)	1
Shipping weight (lbs) / Peso de embarque (lbs)	1650
Shipping dimensions (w/l/h, inch) / Dimensiones de embarque (w/l/h, pulgadas)	55 x 102 x 55

#### PRODUCTION / PRODUCCIÓN

Varies depending on pattern sewn - 8 hr Varia dependiendo del patrón a coser 8 hr

100-400

## www.atlatt.com • sales@atlatt.com



Atlanta Attachment Company The Company that

# 

Footprint

PATENTS: Our equipment may be covered by one or more patents. Please go to the following web page for an up-to-date patent list: www.atlatt.com/patents.php © 2018 Atlanta Attachment Co. 19151080719

## 1354-950

TEE PLACKET SHIRTS SHIRT HOODED SWEAT SWEAT PANTS & SHIRT SHORTS

SWEAT

SHIRT

ATTACHMENTS & Other Equip Workstation

Images may include options.

### **Thermo-Label Transfer**

- Transfer of thermo-labels to woven and non-woven materials by reel-to-reel technology
- Simple operation and maximum safety
- Photo sensory locating control guarantees optimal accuracy for positioning of labels
- Change out time for tool and die are reduce to a minimum
- Pneumatic electronic temperature and application time controllers ensure a proper adjustment to the decal and material specifications
- The machines design allows use of diverse stationary and sliding tables



OTHER





SPECIFICATIONS / ESPECIFICACIONES	
Voltage (v/ph/hz) / Voltaje (v/ph/hz)	220V 1Ph 60Hz
Current (kVA) / Amperaje (kVA)	0.7
Motor type / Tipe de motor	DC 24V
Air pressure (psi) / Presión de aire (psi)	90
Air consumption (cfm) / Consumo de aire (cfm)	.1
Shipping Weight (lbs) / Peso de embarque (lbs)	705
Shipping Dimensions (w/l/h, Inch) / Dimensiones de embarque (w/l/h, pulgadas)	40 x 59 x 70

#### PRODUCTION

Pieces per Hour (depending on label size and material) / Piezas por hora (dependiendo del tamaño de la etiqueta y del material)

## www.atlatt.com • sales@atlatt.com

45'

Footprint

23"



## Atlanta Attachment Company

 PATENTS: Our equipment may be covered by one or more patents.

 Please go to the following web page for an up-to-date patent list: www.atlatt.com/patents.php

 © 2018 Atlanta Attachment Co.
 19151080719

362 Industrial Park Drive Lawrenceville, GA 30046 USA +1 (770) 963-7369 • FAX +1 (770) 963-7641 The Company that Sudden Service built

300 - 450

## 1536A

PLACKET TEE SHIRTS SHIRT

HOODED SWEAT SWEAT PANTS & SHIRT SHORTS

SWEAT

SHIRT

ATTACHMENTS & OTHER **OTHER EQUIP** WORKSTATION

Images may include options.

#### **Automatic Leg Elastic Hemming Station**

#### **Sweat Pant Legs**

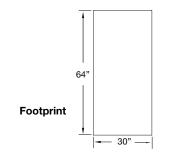
- DC electronic motor & microprocessor ٠ controls
- Automatic start/stop
- High production
- Ergonomic design •
- Air assisted folder
- Automatic cut apart •
- Eliminates elastic waste
- Most industrial multi-needle sewing ٠ machines

#### DESCRIPTION

An electro-pneumatic device consisting of a variable speed puller, an impact type scissor controlled by a single retro-reflective eye, and a belt conveyor positioned to the side of the presser foot. This unit is designed to automatically cut raw rubber or narrow elastic between garment parts such as sweat pant legs. Automatic start and stop control reduces waste between pieces.

#### **OPERATION**

The operator presents the material through a downturn hemmer and under the presser foot. Sewing begins automatically. Each successive part is sewn with minimal gap to reduce elastic or rubber waste. The variable speed puller runs faster than the sewing speed and creates a larger gap. The retro-reflective eye senses the leading edge of each part and automatically cycles the scissor cutter to separate the parts. The side conveyor carries the leading edge to the puller and prevents the gathered material from jamming. The 1536A includes automatic stop and start to minimize elastic between pieces and ergonomically designed tabling for stand-up operation.



SPECIFICATIONS	
Voltage (v/ph)	220v 1ph
Current (amps)	5
Air pressure (psi)	90
Air consumption (cfm)	9
Shipping weight (lbs)	800
Shipping dimensions (w/l/h, inch)	72 x 46 x 60
PRODUCTION	
Pieces per hour	900

Depending on material and size of parts, one operator can maintain multiple workstations, up to 5

## www.atlatt.com • sales@atlatt.com



Atlanta Attachment Company

PATENTS: Our equipment may be covered by one or more patents. Please go to the following web page for an up-to-date patent list: www.atlatt.com/patents.php © 2018 Atlanta Attachment Co. 19151080719 18

The Company that Sudden Service built



HOODED SWEAT SWEAT PANTS & SHIRT SHORTS

SWEAT

SHIRT

ATTACHMENTS & Other Equip Work

OTHER

UIP WORKSTATION

Images may include options.

#### Automatic Waistband Station

#### Jeans, Casual Slacks

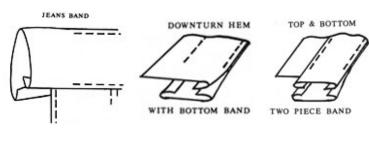
An electronically controlled, electropneumatic operated device designed to produce finished waistbands with the band ends unsewn and cut to precise length. This station consists of a multi - needle sewing machine\*, an auxiliary power feed package, pneumatic safety knife, and control package including electronic motor and automatic waistband measuring capability.

- Increased production
- Lower operator skill
- Consistent high quality
- Automatic waistband measurement
- Precise band end trim
- No stitch ripping at closing band ends
- Most industrial multi-needle sewing machines

#### OPERATION

The operator inserts the garment into the folded band and up to a mark on the throat plate which closes the leading edge sensor. Depressing the sew treadle begins the sewing and the stitch count. When the preset number of stitches are sewn the machine is automatically stopped while the safety knife trims the band . Sewing then continues under operator control until the trailing edge of the garment is sensed. The trailing edge sensor automatically stops the sewing, actuates the under-trimmer (lockstitch machines), lifts the presser foot and engages the auxiliary power feed to draw the garment and banding to the precise point of end trim. A three digit counter may be set for the desired waistband size and a digital readout is illuminated during sew. This will energize indicator lights if the finished garment is not in tolerance.





#### www.atlatt.com • sales@atlatt.com



Atlanta Attachment Company The Company that

Sudden Service

 PATENTS:
 Our equipment may be covered by one or more patents.

 Please go to the following web page for an up-to-date patent list:
 www.atlatt.com/patents.php

 © 2018 Atlanta Atlachment Co.
 19151080719

Lawrenceville, GA 30046 USA +1 (770) 963-7369 • FAX +1 (770) 963-7641

362 Industrial Park Drive

built 19

TEE PLACKET SHIRTS SHIRT HOODED SWEAT SWEAT PANTS & SHIRT SHORTS

SWEAT

SHIRT

ATTACHMENTS & OTHER OTHER EQUIP

IP WORKSTATION

#### Images may include options

## Automatic Collar & Waistband Workstation


- Accepts 21/4" to 8" wide acrylic, woven or rib knit material
- Accepts 15" to 50" long (7 <sup>1</sup>/<sub>2</sub>" to 25" folded) bands
- Controls trim-off of 1/4" to 1/8"
- Stacker automatically indexes by number of pieces programmed
- System automatically stops after number of programmed bundles are completed or material supply is depleted
- Changeover time approx. 30 seconds, by the operator
- Will accommodate roll or festooned materials
- Only one operator is required for each 5 to 7 machines
- Cutting accuracy within 1/8" of programmed length
- Cut length is programmable in 1/10" increments
- Includes thread break detectors
- Electronic DC motor and controls
- Seam ply alignment within 1/8" obtainable

#### DESCRIPTION

This workstation automatically meters, cuts, sews and stacks programmed lengths of cuff, collar and waistband material, requiring only part-time attendance.

#### OPERATION

The operator loads rolled or festooned rib knit, programs the desired length, and starts the machine. The material is metered, cut, sewn, and stacked automatically. Each band size can be individually programmed for the number of pieces in the stack, then automatically indexed.







SPECIFICATIONS	
Voltage (v/ph/hz)	220v 1ph
Current (amps)	5
Air pressure (psi)	90
Air consumption (cfm)	10
Shipping weight (lbs)	1100
Shipping dimensions (w/l/h, inch)	96 x 55 x 60
PRODUCTION	
Pieces per hour	487

Estimate based on cycle time, material changeover, & machine program time.

### www.atlatt.com • sales@atlatt.com



Atlanta Attachment Company The Company that

PATENTS: Our equipment may be covered by one or more patents. Please go to the following web page for an up-to-date patent list: www.atlatt.com/patents.php © 2018 Atlanta Atlachment Co. 19151080719 20 362 Industrial Park Drive Lawrenceville, GA 30046 USA +1 (770) 963-7369 • FAX +1 (770) 963-7641

Sudden Service built

## 3800P

TEE PLACKET Shirts Shirt HOODED SWEAT SWEAT PANTS & SHIRT SHORTS

SWEAT

SHIRT

ATTACHMENTS & OTHER OTHER EQUIP

UIP WORKSTATION

Images may include options.

#### Automatic Set-In Pocket Workstation

## Set-in Pockets for Sweat Pants & Knit Shorts

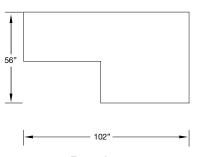
- Simultaneous loading & sewing overlapping operation
- DC electronic motor & microprocessor controls
- Automatic sizing
- Automatic under-trimming
- Automatic stacking
- · Quality pockets
- Mitsubishi LT2-2230, Juki 1152

#### DESCRIPTION

An automatic station consisting of twoneedle lockstitch sewing head with undertrimmer and programmable center knife gauge set. This unit features electronic controls and automatic garment transfer which allows simultaneous loading and sewing.

#### OPERATION

The part to be sewn is positioned to laser target lights. The pocketing is then laid on top of the panel and positioned to another set of lights. Depressing the start switch activates the automatic cycle which transfers the parts to the sewing machine. The parts are then sewn, the thread is trimmed and the completed panel is stacked. The operator loads subsequent pieces during the sew cycle.



Footprint

SPECIFICATIONS	
Voltage (v/ph/hz)	220v 1ph
Current (amps)	5
Air pressure (psi)	90
Air consumption (cfm)	8.5
Shipping weight (lbs)	1300
Shipping dimensions (w/l/h, inch)	120 x 48 x 60
PRODUCTION	
Pieces per hour	360

Depending on material and size of parts

## www.atlatt.com • sales@atlatt.com



## Atlanta Attachment Company

 PATENTS:
 Our equipment may be covered by one or more patents.

 Please go to the following web page for an up-to-date patent list:
 www.atlatt.com/patents.php

 © 2018 Atlanta Atlachment Co.
 19151080719

362 Industrial Park Drive Lawrenceville, GA 30046 USA +1 (770) 963-7369 • FAX +1 (770) 963-7641 The Company that Sudden Service built 21

## **AP23**

PLACKET TEE SHIRTS SHIRT

HOODED SWEAT SWEAT PANTS & SHIRT SHORTS

SWEAT

SHIRT

ATTACHMENTS & **OTHER EQUIP** OTHER

WORKSTATION

Images may include options.

#### Automatic Rib Knit Cuff **Setting Station**

- DC electronic motor & controls ٠
- Automatic start and stop
- Automatic cut-apart
- Microprocessor controlled •
- Electronic metering upper or lower •
- Minimal rib knit waste •
- Automatic stacker with bundle return •
- Automatic piece counter .
- All industrial safety stitch, overlock or • coverstitch machines.

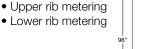
#### DESCRIPTION

An electronically controlled cuff setting station, this unit is designed to form rib knit tape up to 8 inches wide into a cuff band and sew the band onto the sleeves. The station consists of a sewing head and power console, electronic metering device, automatic cut-apart knife, upper conveyor with automatic stacker, and an inclined bundle return conveyor. A preloading conveyor is used in conjunction with lower metering. Rolled or festooned rib knit tape may be fed from top or bottom.

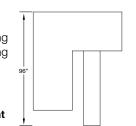
#### **OPERATION**

The sewing cycle and rib knit metering begins automatically by photo cell and continues as the operator presents the sleeves to the machine. As the photo cell senses the trailing edge, the sleeves are automatically cut apart and stacked on an inclined conveyor. At the completion of the bundle, a foot switch is pressed to return the bundle to the operator or the next operation. When the operator discontinues or slows down the loading process, the system automatically stops to maintain the predetermined distance between the parts and save rib knit. The AP23 will accommodate rolled or festooned rib knit, metered from the bottom or top. The electronic metering system ensures consistent quality and repeatability of operation.

#### **OPTIONS**

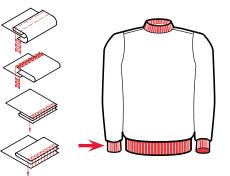


Footprint









Lower metering

SPECIFICATIONS		
Voltage (v/ph/hz)	220v 1ph	
Current (amps)	10	
Air pressure (psi)	90	
Air consumption (cfm)	14	
Shipping weight (lbs)	890	
Shipping dimensions (w/l/h, inch)	60 x 65 x 60	
PRODUCTION		
Pieces per hour	2500-3000 Upper	
Pieces per hour	1500 Lower	

Depending on material and size of parts

362 Industrial Park Drive

## www.atlatt.com • sales@atlatt.com



## Atlanta Attachment Company

The Company that

PATENTS: Our equipment may be covered by one or more patents. Please go to the following web page for an up-to-date patent list: www.atlatt.com/patents.php © 2018 Atlanta Attachment Co. 19151080719

Lawrenceville, GA 30046 USA

+1 (770) 963-7369 • FAX +1 (770) 963-7641

Sudden Service built

## AP24

TEE PLACKET Shirts Shirt HOODED SWEAT SWEAT PANTS & SHIRT SHORTS

SWEAT

SHIRT

OTHER OTH

ATTACHMENTS & Other Equip Workstation

Images may include options.

#### Automatic Rib Knit Leg Cuff Setting Station

#### Leg Cuffing

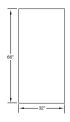
- DC electronic motor & microprocessor controls
- Available for overlock & coverstitch machines
- Auto start/stop
- Auto cut-apart
- Minimal rib knit waste
- Electronic metering
- Automatic piece counting
- Available for most industrial overlock & coverstitch machines

#### DESCRIPTION

An electronically controlled leg cuff setting station. This unit is designed to form rib knit tape up to 8 inches wide into a cuff band and sew the band onto the legs. The station consists of a sewing head and power console, electronic metering device, automatic cut-apart knife, tandem variable speed pullers and ergonomic tabling with pneumatic bundle clamp.

#### OPERATION

The sewing cycle and rib knit metering begins automatically by photo cell and continues as the operator presents the leg panels to the machine. As the photo cell senses the trailing edge, the legs are automatically cut-apart as they fall behind the machine. The bundle integrity is maintained by the pneumatic bundle clamp. When the operator discontinues or slows down the loading process, the system automatically stops to maintain the predetermined distance between the parts and save rib knit. The electronic metering system ensures consistent quality and repeatability of operation.



Footprint

### www.atlatt.com • sales@atlatt.com



## Atlanta Attachment Company


 PATENTS: Our equipment may be covered by one or more patents.

 Please go to the following web page for an up-to-date patent list: www.atlatt.com/patents.php

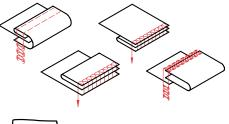
 © 2018 Atlanta Attachment Co.
 19151080719

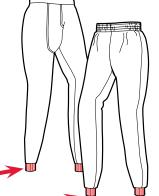
362 Industrial Park Drive Lawrenceville, GA 30046 USA +1 (770) 963-7369 • FAX +1 (770) 963-7641 The Company that

Sudden Service built 23









SPECIFICATIONS		
Voltage (v/ph/hz)	220v 1ph	
Current (amps)	5	
Air pressure (psi)	90	
Air consumption (cfm)	10	
Shipping weight (lbs)	700	
Shipping dimensions (w/l/h, inch)	72 x 48 x 53	
PRODUCTION		
Pieces per hour with overlock sewing head	1230	

Depending on material and size of parts

## **AP26M**

TEE PLACKET SHIRTS SHIRT

HOODED SWEAT SWEAT PANTS & SHORTS SHIRT

SWEAT

SHIRT

OTHER

ATTACHMENTS & **OTHER EQUIP** WORKSTATION

#### Images may include options.

#### **Semi-Automatic Sleeve Closing Workstation**


- Low cost •
- Easy to maintain
- Auto start
- Auto backlatch
- Auto thread cutter
- DC electronic motor & • microprocessor controls
- Auto thread saver ٠
- Auto stacker
- Most industrial overlock machines •

#### DESCRIPTION

An electronically controlled sleeve closing station with automatic backlatch designed to close short sleeves.

#### **OPERATION**

The operator folds the sleeve and presents it to the presser foot. A photo cell senses the beginning edge, drops the presser foot and begins the sew cycle with an automatic backlatch. When the seam is completed, the machine stops, the thread chain is cut and the sleeve is stacked automatically.









SPECIFICATIONS		
Voltage (v/ph/hz)	220v 1ph	
Current (amps)	5	
Air pressure (psi)	90	
Air consumption (cfm)	7	
Shipping weight (lbs)	700	
Shipping dimensions (w/l/h, inch)	60 x 46 x 53	
PRODUCTION		
Pieces per hour	1080	

Depending on material and size of parts

### www.atlatt.com • sales@atlatt.com

60"

Footprint



## Atlanta Attachment Company

PATENTS: Our equipment may be covered by one or more patents. Please go to the following web page for an up-to-date patent list: www.atlatt.com/patents.php © 2018 Atlanta Attachment Co. 19151080719

48'

Lawrenceville, GA 30046 USA

+1 (770) 963-7369 • FAX +1 (770) 963-7641

362 Industrial Park Drive

The Company that Sudden Service built

## AP263

TEE PLACKET Shirts Shirt HOODED SWEAT SWEAT PANTS & SHIRT SHORTS

SWEAT

SHIRT

ATTACHMENTS & OTHER EQUIP WORKSTATION

Images may include options.

## Automatic Short Sleeve Closing Workstation

- Auto start
- Auto bundle return
- Auto backlatch
- Auto thread cutter
- Patented Serial Bus Control System
- Electronic active edge guiding system
- Auto thread saver
- Auto piece counter
- Auto stacker
- Most industrial overlock machines

#### DESCRIPTION

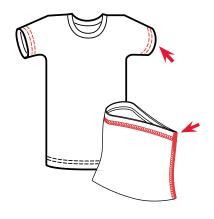
An electronically controlled sleeve closing station with automatic backlatch designed to close short sleeve tee shirt sleeves. This unit includes our exclusive electronic active edge guiding system, providing the capability to sew either straight or contoured seams.

#### OPERATION

The operator folds the sleeve and presents it to the presser foot. A photo cell senses the beginning edge, drops the presser foot and begins the sew cycle with an automatic backlatch. The electronic active edge guiding system controls the sleeve during sewing, while the operator prepares the next sleeve. When the seam is completed, the machine stops, the thread chain is cut and the sleeve is stacked automatically. Stacker selection is available for either single or double stack.

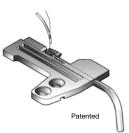


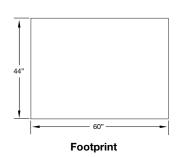
OTHER





Patented Serial Bus Control System





SPECIFICATIONS	
Voltage (v/ph/hz)	220v 1ph
Current (amps)	5
Air pressure (psi)	90
Air consumption (cfm)	12
Shipping weight (lbs)	1350
Shipping dimensions (w/l/h, inch)	60 x 60 x 65
PRODUCTION	
Pieces per hour	1080

Depending on material and size of parts

### www.atlatt.com • sales@atlatt.com



#### Atlanta Attachment Company The Company that

Sudden Service

 PATENTS: Our equipment may be covered by one or more patents.

 Please go to the following web page for an up-to-date patent list: www.atlatt.com/patents.php

 © 2018 Atlanta Attachment Co.
 19151080719

362 Industrial Park Drive Lawrenceville, GA 30046 USA +1 (770) 963-7369 • FAX +1 (770) 963-7641

3-7641

built

## **AP264**

#### **Automatic Long Sleeve Closing Workstation**

- Auto start & stop •
- Auto bundle return
- Auto backlatch
- Auto thread cutter •
- Patented Serial Bus Control System •
- Electronic active edge guiding system •
- Auto thread saver •
- Auto piece counter •
- Auto stack .
- Short or long sleeves •
- Most industrial overlock machines

#### DESCRIPTION

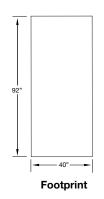
An electronically controlled sleeve closing station with automatic backlatch designed to close jersey or fleece, short or long sleeves. This unit includes electronic active edge guiding system, providing the capability to sew either straight or contoured seams.

#### **OPERATION**

The operator folds the sleeve, aligning the hemmed or cuffed end and presents it to the presser foot. A photo cell senses the beginning edge, drops the presser foot and begins the sew cycle with an automatic backlatch. The electronic active edge guiding system controls the sleeve during sewing cycle, while the operator prepares the next sleeve. When the seam is completed, the machine stops, the thread chain is cut and the sleeve is stacked automatically.

#### **OPTIONS**

Indexing bundle table



TEE PLACKET SHIRTS SHIRT

SWEAT

SHIRT

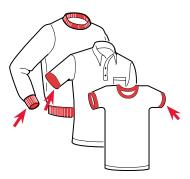
HOODED SWEAT SWEAT PANTS & SHIRT SHORTS

ATTACHMENTS & OTHER **OTHER EQUIP** WORKSTATION

Images may include options.











SPECIFICATIONS		
Voltage (v/ph/hz)	220v 1ph	
Current (amps)	5	
Air pressure (psi)	90	
Air consumption (cfm)	13	
Shipping weight (lbs)	1200	
Shipping dimensions (w/l/h, inch)	96 x 72 x 53	
PRODUCTION		
Short sleeves per hour	1080	
Long fleece sleeves per hour	1260	
Long jersey sleever per hour	720	

Depending on material and size of parts

### www.atlatt.com • sales@atlatt.com



## Atlanta Attachment Company

PATENTS: Our equipment may be covered by one or more patents. Please go to the following web page for an up-to-date patent list: www.atlatt.com/patents.php © 2018 Atlanta Attachment Co. 19151080719

Lawrenceville, GA 30046 USA +1 (770) 963-7369 • FAX +1 (770) 963-7641

362 Industrial Park Drive

The Company that Sudden Service built

## **AP264T**

TEE PLACKET SHIRTS SHIRT HOODED SWEAT SWEAT PANTS & SHIRT SHORTS

SWEAT

SHIRT

AT OTHER 01

ATTACHMENTS & Other Equip Workstation

Images may include options.

#### Automatic Long Sleeve Close and Turn Workstation

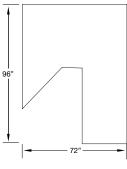
- DC electronic motor & microprocessor controls
- Automatic start & stop
- Electronic active edge guiding system
- Automatic backlatch
- Automatic sleeve turner
- Automatic thread cutter
- Automatic piece counter
- Automatic stacker
- Most industrial overlock machines

#### DESCRIPTION

An electronically controlled sleeve closing and turning station with automatic backlatch. This unit includes electronic active edge guiding system, providing the capability to sew either straight or contoured seams.

#### OPERATION

The operator folds the sleeve, aligning the hemmed or cuffed end and presents it to the presser foot. A photo cell senses the beginning edge, drops the presser foot and begins the sew cycle with an automatic backlatch. The electronic active edge guiding system controls the sleeve during the sew cycle, while the operator prepares the next sleeve. When the seam is completed, the thread chain is cut, the sleeve is turned and stacked automatically.



Footprint

Patented	
SPECIFICATIONS	
Voltage (v/ph/hz)	220v 1ph
Current (amps)	10
Air pressure (psi)	90
Air consumption (cfm)	9
Shipping weight (lbs)	1500
Shipping dimensions (w/l/h, inch)	96 x 75 x 60
PRODUCTION	

Turn Sleeves

Depending on material and size of parts

Long fleece sleeves per hour

Long jersey sleever per hour

## www.atlatt.com • sales@atlatt.com



## Atlanta Attachment Company

 PATENTS: Our equipment may be covered by one or more patents.

 Please go to the following web page for an up-to-date patent list: www.atlatt.com/patents.php

 © 2018 Atlanta Attachment Co.
 19151080719


362 Industrial Park Drive Lawrenceville, GA 30046 USA +1 (770) 963-7369 • FAX +1 (770) 963-7641 The Company that Sudden Service

660

540

built

27



<b>266</b>		
<b>ZUU</b>		

TEE PLACKET SWEAT SHIRTS SHIRT SHIRT

HOODED Sweat Shirt SWEAT

PANTS &

SHORTS

ATTACHMENTS & OTHER OTHER EQUIP WORKSTATION

Images may include options.

#### Automatic Leg Closing Workstation

- Patented Serial Bus Control System
- Automatic start & stop
- Electronic active edge guiding system
- Automatic backlatch
- Automatic thread cutter
- Automatic piece counter
- Automatic stacker
- Sews hemmed elastic and cuffed legs
- Most industrial overlock machines

#### DESCRIPTION

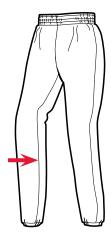
An electronically controlled leg closing workstation with automatic backlatch. This unit includes electronic active edge guiding system, providing the capability to sew either straight or contoured seams.

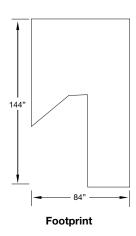
#### **OPERATION**

The operator folds the pant leg, aligns the hemmed or cuffed end and presents it to the presser foot. A photo cell senses the leading edge, drops the presser foot and begins the sewing cycle with a backlatch automatically. Electronic active edge guiding system controls the part during the sew cycle while the operator prepares the next pant leg. When the seam is complete, the machine stops, the thread chain is cut and stacked automatically.









SPECIFICATIONS	
Voltage (v/ph/hz)	220v 1ph
Current (amps)	10
Air pressure (psi)	90
Air consumption (cfm)	13
Shipping weight (lbs)	1500
Shipping dimensions (w/l/h, inch)	120 x 60 x 65
PRODUCTION	
Pieces per hour	600

(Patented)

Depending on material and size of parts

362 Industrial Park Drive

Lawrenceville, GA 30046 USA

+1 (770) 963-7369 • FAX +1 (770) 963-7641

### www.atlatt.com • sales@atlatt.com



#### Atlanta Attachment Company The Company that

Sudden Service

built

PATENTS: Our equipment may be covered by one or more patents. Please go to the following web page for an up-to-date patent list: www.atlatt.com/patents.php © 2018 Atlanta Atlachment Co. 19151080719 28

		A		4	2
--	--	---	--	---	---

TEE PLACKET SWEAT SHIRTS SHIRT SHIRT HOODED SWEAT SWEAT PANTS & SHIRT SHORTS ATTACHMENTS & OTHER OTHER EQUIP WORKSTATION

Images may include options.

### **Velcro Feeder**

- Easy length adjustments
- Consistent feeding
- Manual or Automatic loading
- Can be installed on many types of cycle sewing machine

Automatic cut and sew of Velcro material. Bottom or Top feed. JA-042E Velcro Feeder is capable of cutting and loading Velcro from  $3/8" \times 2 \frac{1}{2}"$ width to 1" x 6" length. The lower nest is adjustable to accept any size Velcro in this range. The top clamp is fixed in width and adjustable in length.

Automatic cut and sew of Velcro "hook and loop"

#### FEATURES

Length: (min) 25.4 mm / 1" (max) 150 mm / 6"

Width: (min) 10 mm / 3/8" (max) 64 mm / 2 1/2"





SPECIFICATIONS	
Voltage (v/ph/hz)	220v 1ph
Current (amps)	5
Air pressure (psi)	90
Air consumption (cfm)	2

### www.atlatt.com • sales@atlatt.com



Atlanta Attachment Company The Company that

 PATENTS: Our equipment may be covered by one or more patents.


 Please go to the following web page for an up-to-date patent list: www.atlatt.com/patents.php

 © 2018 Atlanta Atlachment Co.
 19151080719


362 Industrial Park Drive Lawrenceville, GA 30046 USA +1 (770) 963-7369 • FAX +1 (770) 963-7641

Sudden Service

# ATTACHMENTS, FOLDERS and OTHER







TEE PLACKET SHIRTS SHIRT

HOODED SWEAT SWEAT PANTS & SHIRT SHORTS

SWEAT

SHIRT

OTHER

ATTACHMENTS & **OTHER EQUIP** WORKSTATION

Images may include options.

### **Fashion Collar Setting** and Taping

#### **Placket Shirts**

#### Set Collar and Tape in One Operation


A pneumatically controlled collar taping folder designed to shift to the left to insert the tape under the presser foot. Upon signal, the folder shifts to the right to allow the tape to be cut by the edge trimming knife. The tape does not extend to the edge of the placket on either end. Therefore, when the placket is turned, there is no bulk or additional thickness. This improves the overall appearance and reduces problems in the buttonhole and button sew operations.

#### **OPERATION**

The collar is aligned to the shirt body. The placket is folded over the leading edge of the collar and placed under the foot. The pieces are sewn approximately 1/2" and a touch of the knee switch shifts the folder to the left and taping starts. As the trailing edge of the collar nears the machine, the operator folds the placket over the collar and touches the knee switch. At this point the folder shifts to the right and the tape is cut by the edge trimming knife.

#### **OPTIONS**

- Patented roller presser foot
- Automatic foot lift •





SPECIFICATIONS	
Voltage (v/ph/hz)	220v 1ph
Current (amps)	5
Air pressure (psi)	90
Air consumption (cfm)	2
PRODUCTION	
Pieces per hour	165-175

Depending on material and size of parts

### www.atlatt.com • sales@atlatt.com



Atlanta Attachment Company

PATENTS: Our equipment may be covered by one or more patents. Please go to the following web page for an up-to-date patent list: www.atlatt.com/patents.php © 2018 Atlanta Attachment Co. 19151080719 362 Industrial Park Drive Lawrenceville, GA 30046 USA +1 (770) 963-7369 • FAX +1 (770) 963-7641 The Company that Sudden Service

built

32

TEE PLACKET Shirts Shirt HOODED SWEAT SWEAT PANTS & SHIRT SHORTS ATTACHMENTS & Other Equip Workstation

Images may include options.

SWEAT

SHIRT

## Circular Collar Setting and Taping

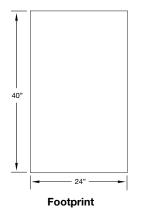
A pneumatically controlled set of rollers & taping folder designed to apply tape to a circular knit collar while the collar is being sewn to the shirt.

- Set and tape circular knit collars in one operation
- Tape shoulder seam to shoulder seam only
- No production loss at collar setting
- Top-stitch at final operation allows shirt to be finished, folded, warehoused and labeled as sold
- Pneumatic operation
- Simple in-house installation
- Most industrial cylinder arm machines

#### OPERATION

Heel the treadle to raise the presser foot – load the circular collar over the rollers and under the foot – load the shirt over the rollers and under the foot. A touch of the knee switch shifts the folder to the left and expands the rollers bringing the tape in line with the presser foot. Drop the foot and sew – approximately 1" from the shoulder seam the folder is shifted to the right by depressing the knee switch – continuation of sew will allow the tape to be cut by the edge trimming knife – this produces a neat rounded finish on the tape. The tape may be inserted or retracted at any point in the operation.

Note: The 273-37S operates the same as the 273-37 except the rollers, while adjustable for size, do not expand or retract pneumatically.





OTHER





SPECIFICATIONS	
Voltage (v/ph/hz)	220v 1ph
Current (amps)	5
Air pressure (psi)	90
Air consumption (cfm)	2
PRODUCTION	
Pieces per hour	165-175

Depending on material and size of parts

### www.atlatt.com • sales@atlatt.com



### Atlanta Attachment Company

The Company that

Sudden Service

 PATENTS: Our equipment may be covered by one or more patents.

 Please go to the following web page for an up-to-date patent list: www.atlatt.com/patents.php

 © 2018 Atlanta Attachment Co.
 19151080719

362 Industrial Park Drive Lawrenceville, GA 30046 USA +1 (770) 963-7369 • FAX +1 (770) 963-7641

built 33

TEE PLACKET SHIRTS

HOODED SWEAT SWEAT SHIRT SHIRT

SWEAT PANTS & OTHER SHORTS

ATTACHMENTS OTHER EQUIP WORKSTATION

Images may include options

SHIRT

### **Clean Finish Elastic** Waistband Station

An electro-pneumatic clean finish waistband station consisting of a multi needle sewing machine\*, motor, stand, spiral elastic guide (350.12), three blade rotary knife (for cut apart) and variable speed conveyor and metering device.


- Electric eye start •
- Minimizes C.T.D. risk
- Improves quality
- Increases production
- Accurate sizing .
- Reduce elastic waste •
- Automatic cut apart .
- Easy operation
- Minimize training •
- Seams go through without hanging •
- All industrial multi needle chain stitch . machines. (Special gauge parts are available.)
- Sewing head provided by customer •

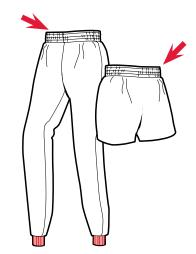
#### **OPERATION**


The operator presents the flat garment to the edge guide and into the spiral folder. An electric eye senses the leading edge and starts the sew cycle. The operator holds the garment against the edge guide until completely into the folder. The electric eye senses the trailing edge and stops the sew cycle leaving the proper spacing for the next garment to eliminate waste. The operator then picks up the next garment and repeats, the conveyor will carry pieces to the knife for automatic cut apart and then to the disposal area.

#### **OPTIONS**

Components may be purchased separately Spiral elastic guide and folder Variable speed metering device Three blade knife (cut apart) Conveyor stand length 40" (60" available) Thread break detectors Elastic detectors







With or without quick cord

SPECIFICATIONS	
Voltage (v/ph/hz)	220v 1ph
Current (amps)	5
Air pressure (psi)	90
Air consumption (cfm)	2

### www.atlatt.com • sales@atlatt.com



362 Industrial Park Drive

Lawrenceville, GA 30046 USA

+1 (770) 963-7369 • FAX +1 (770) 963-7641

Atlanta Attachment Company The Company that

Sudden Service

built

PATENTS: Our equipment may be covered by one or more patents. Please go to the following web page for an up-to-date patent list: www.atlatt.com/patents.php © 2018 Atlanta Attachment Co. 19151080719

TEE PLACKET SHIRTS SHIRT

HOODED SWEAT SWEAT PANTS & SHIRT SHORTS

SWEAT

SHIRT

ATTACHMENTS & OTHER EQUIP OTHER

WORKSTATION

Images may include options.

### **Clean Finish Elastic** Waistband Spiral Folder

A manually operated patented spiral folder for producing clean finish elastic waistbands up to 1.5" wide. Unit comes complete with mounting bracket, edge guide and tight finish cap. This unit reduces skill level and training while increasing production and quality. Ergonomic risks associated with normal hemmers are totally eliminated.

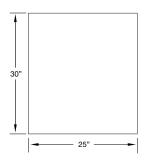
- Active wear ٠
- Waistbands •
- Children's Pajamas
- Deskills a difficult operation
- Difficult fabrics such as knit or fleece . load easily
- With or without quick cord
- Sewing head provided by customer •

#### **OPERATION**

The folder is loaded with elastic supplied through an electronic metering device. The folder guides the elastic to the sewing machine while turning the elastic 180°. The operator depresses the sew treadle while inserting the garment into the folder at an edge guide which controls the amount of turn under. The elastic feeds the garment through the spiral folder causing a tight, clean finish wrap as the material is sewn.

#### **OPTIONS**

AP28 electronic metering device Pneumatic scissor knife



Footprint

### www.atlatt.com • sales@atlatt.com



### Atlanta Attachment Company

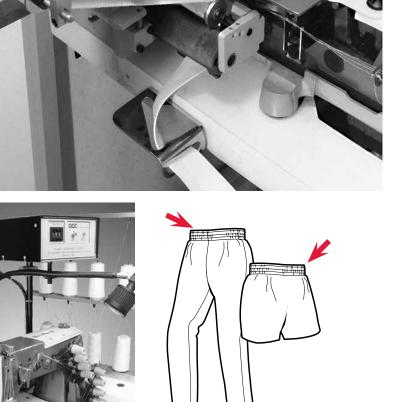
PATENTS: Our equipment may be covered by one or more patents. Please go to the following web page for an up-to-date patent list: www.atlatt.com/patents.php © 2018 Atlanta Attachment Co. 19151080719 362 Industrial Park Drive Lawrenceville, GA 30046 USA +1 (770) 963-7369 • FAX +1 (770) 963-7641

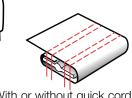
SPECIFICATIONS Voltage (v/ph/hz) Current (amps)

Air pressure (psi)

Air consumption (cfm)

The Company that Sudden Service built





90

2

35

## 425-14E

HOODED PANTS & SWEAT SHIRT SHORTS

SWEAT

SHIRT

SWEAT

KANSN

ATTACHMENTS & OTHER **OTHER EQUIP** WORKSTATION

#### Images may include options.

### Spot Elastic Waistband

A semi-automatic system designed to produce a spot or partial elastic waistband. The unit consists of upper and lower folders, or upper downturn hemmer and lower cover band folder, elastic feed and tension mechanism, and elastic cutting knife. Elastic may be inserted between two piece waistband or top downturn hemmer and bottom band. Seven different configurations are available.

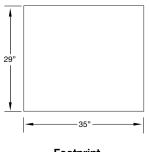
- Side Spot
- Half Elastic Waistbands
- Eliminates elastic handling
- Cut and reinsert on command •
- 3" spot to full back capability
- Adaptable for most machines •
- Pneumatic or electronic controls •
- Elastic width up to 2" •

#### **OPERATION**

The operator heels the treadle to lift the presser foot, presents the garment under the foot and sews to a predetermined point (notch, mark, pocket hem, etc.). Pressing the knee switch activates the feed cycle which momentarily lifts the presser foot and tension bar for elastic insertion. As sewing continues the elastic is automatically metered. Continuation of sew draws the elastic from the metering device as the waistband is completed. Side spot of 3" to full pocket-to-pocket elastic is attainable.

#### **OPTIONS**

AAT301B Pneumatic cut-apart knife



Footprint

### www.atlatt.com • sales@atlatt.com



### Atlanta Attachment Company

PATENTS: Our equipment may be covered by one or more patents. Please go to the following web page for an up-to-date patent list: www.atlatt.com/patents.php © 2018 Atlanta Attachment Co. 19151080719 36

SPECIFICATIONS Voltage (v/ph/hz)

Current (amps)

Air pressure (psi)

Air consumption (cfm)

The Company that Sudden Service built













220v 1ph

5

90

2



TEE PLACKET SHIRTS SHIRT

HOODED SWEAT SWEAT PANTS & SHIRT SHORTS

SWEAT

SHIRT

ATTACHMENTS & OTHER EQUIP WORKSTATION OTHER

Images may include options.

### **Air Guided Hemmer**

#### Shirts may be tubular or with side seams

- Adjustable from 1/2" (12.7mm.) to 1 • "(25.4 min.)
- Requires a electronic motor controller • with proper signaling capabilities.
- This unit only adds one inch (25.4 mm.) • to the front of any Cylinder bed cover stitch type machine.
- Available for most cylinder arm cover stitch machines.

#### DESCRIPTION

It is the smallest way to hem bottoms or closed sleeves with or without seams. The remote mounting of the control makes this possible. It is setup with automatic sensing of starting stitches with photoelectric







Plain Hem





w/Bottom Cover

w/Top & Bottom Cover

Adult sizes

SPECIFICATIONS	
Voltage (v/ph/hz))	220v 1ph
Current (amps)	5
Air pressure (psi)	90
Air consumption (cfm)	5
PRODUCTION	
Pieces per hour	200-250

Depending on material and size of parts

### www.atlatt.com • sales@atlatt.com



### Atlanta Attachment Company

PATENTS: Our equipment may be covered by one or more patents. Please go to the following web page for an up-to-date patent list: www.atlatt.com/patents.php © 2018 Atlanta Attachment Co. 19151080719 362 Industrial Park Drive Lawrenceville, GA 30046 USA +1 (770) 963-7369 • FAX +1 (770) 963-7641

The Company that Sudden Service built 37

TEE PLACKET Shirts shirt HOODED SWEAT SWEAT PANTS & SHIRT SHORTS

SWEAT

SHIRT

ATTACHMENTS & OTHER OTHER EQUIP

& R EQUIP WORKSTATION

Images may include options

### Circular Clean Finish Waistband Station

## Circular Clean Finish Waistband Station

An electro-pneumatic device consisting of expansion roller guides, two position folder, power feed package and air control package designed to sew pre-closed elastic loops inside a closed garment to produce a clean finish circular elastic waistband.

- Simple controls
- Low Maintenance
- Ease of operation
- Eliminate bulky seat seam
- Adapts to existing machine
- Reduces operator fatigue
- Reduces skill factor
- Reduces training
- Available with Model 1904 multi
- Needle under trimmer

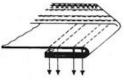
#### OPERATION

The pre-sewn elastic loop is inserted inside the closed circular panel to a depth equal to the width of the elastic plus 3/8" to 112" for fold under. The operator touches the air foot switch to collapse the guide rollers, heels the sew treadle to lift the presser foot. The garment is inserted over the rear roller, under the foot and over the front roller. Depress the air foot pedal to expand the roller. A touch of the knee switch shifts the clean finish folder to the right and the operator tucks the fold under material with the fingers of the right hand. A touch of the toe switch draws the garment through the folder 5 to 7 inches to assure a clean fold. The garment is sewn to the point where stitching began. A press of the knee switch opens the folder and allows sew over of the starting stitches. Heeling the treadle actuates the under-trimmer and foot-lift\*. A touch of the air foot pedal collapses the rollers for unloading.

\* Machines without under-trimmer will have foot lift and position only. Optional thread chopper or multi needle under-trimmer available.







Topstitch serged elastic



Clean Finish

SPECIFICATIONS	
Voltage (v/ph/hz)	220v 1ph
Current (amps)	5
Air pressure (psi)	90
Air consumption (cfm)	2

### www.atlatt.com • sales@atlatt.com



Atlanta Attachment Company The Company that

PATENTS: Our equipment may be covered by one or more patents. Please go to the following web page for an up-to-date patent list: www.atlatt.com/patents.php © 2018 Atlanta Attachment Co. 19151080719 20

Lawrenceville, GA 30046 USA +1 (770) 963-7369 • FAX +1 (770) 963-7641

362 Industrial Park Drive

Sudden Service

1	27	9
		-

SWEAT

SHIRT

ATTACHMENTS & OTHER OTHER EQUIP

JIP WORKSTATION

Images may include options.

### Circular Collar Guiding Attachment

- Easy to adjust
- Unlimited neck sizes
- Consistent edge guide
- Low cost
- Available for all cylinder arm machines

#### OPERATION

The operator loads the collar onto the rollers which are adjustable for size. After the collar is loaded the shirt is positioned over the collar and sewing cycle begins. The operator may stop to add a label. This device ensures that the collar stretch is evenly distributed around the neck of the shirt. Quality and production is greatly increased.

#### **OPTIONS**

Label holder Stationary or pneumatic models Label pick-up pneumatic model









SPECIFICATIONS	
Voltage (v/ph/hz)	220v 1ph
Current (amps)	3
Air pressure (psi)	90
Air consumption (cfm)	2

### www.atlatt.com • sales@atlatt.com



Atlanta Attachment Company

 PATENTS: Our equipment may be covered by one or more patents.

 Please go to the following web page for an up-to-date patent list: www.atlatt.com/patents.php

 © 2018 Atlanta Attachment Co.
 19151080719

362 Industrial Park Drive Lawrenceville, GA 30046 USA +1 (770) 963-7369 • FAX +1 (770) 963-7641 ATTACHMENT COMPANY The Company that

> Sudden Service built 39

## **1289**

TEE Shirts placket HOODED SWEAT SWEAT PANTS & SHIRT SHORTS

SWEAT

SHIRT

ATTACHMENTS & OTHER OTHER EQUIP WORKSTATION

Images may include options

### Automatic Circular Collar Loading Rollers

- Reduces collar loading time 80-90%
- Collar may be tubular or with seams
- Collar seam (if any) is automatically positioned
- Pneumatic rollers eliminate puckers on shirt
- Aligns the collar plies evenly
- These features improve the quality of the shirt and greatly reduce the time required to set the collar
- Available for all model overlock
   machines with cylinder arm

#### DESCRIPTION


A pneumatic/electronic set of rollers that automatically loads the collar, aligns the edge, and positions the collar seam (if any). Machine with foot-lift required.

#### OPERATION

The operator places the collar on the tip of the rollers, heels the treadle and the rollers rotate and expand. The collar moves into position under the foot. If the collar has a seam, it is automatically positioned to align with the shoulder seam in the shirt. The operator picks up the shirt while the collar is automatically loaded and positioned.

#### OPTIONS

Label holder Label pick-up pneumatic model Foot-lift



### www.atlatt.com • sales@atlatt.com

 PATENTS:
 Our equipment may be covered by one or more patents.


 Please go to the following web page for an up-to-date patent list:
 www.atlatt.com/patents.php

 © 2018 Atlanta Attachment Co.
 19151080719



### Atlanta Attachment Company The Company that

Sudden Service built









SPECIFICATIONS	
Voltage (v/ph/hz)	220v 1ph
Current (amps)	5
Air pressure (psi)	90
Air consumption (cfm)	2

JJZJ
------

SWEAT

SHIRT

OTHER

ATTACHMENTS & OTHER EQUIP WORKSTATION

Images may include options.

### **Ruffler**

Rufflers for any purpose

- No operator training ٠
- Ruffler arm will not obstruct operator • sewing vision
- This unique attachment is retrofit to the . following machines:
  - Single Needle
  - Double Needle
  - Multi-Needle
  - Lock-stitch
  - Chain-stitch
  - Overlock
  - Safety-stitch
  - Zig Zag

#### **OPERATION**


**Constant Rufflers** Intermittent Rufflers Sandwich Rufflers **Top Rufflers** Bottom Rufflers Double Blade Rufflers Top and Bottom Rufflers Edge-To-Edge Rufflers Top-stitch Rufflers

#### **OPTIONS**

Can be converted from one type ruffler to another without major changes.

See a few of the hundreds of options on the following page. contact a sales representative for info on other options.

NOTE: Machine class and sewn sample or sketch of seam needed for quoting on price and delivery.



SPECIFICATIONS	
Voltage (v/ph/hz)	220v 3ph
Current (amps)	5
Air pressure (psi)	60
Air consumption (cfm)	2

www.atlatt.com • sales@atlatt.com



### Atlanta Attachment Company The Company that

PATENTS: Our equipment may be covered by one or more patents. Please go to the following web page for an up-to-date patent list: www.atlatt.com/patents.php © 2018 Atlanta Attachment Co. 19151080719 362 Industrial Park Drive Lawrenceville, GA 30046 USA +1 (770) 963-7369 • FAX +1 (770) 963-7641

built 41









Sudden Service

<ul> <li>High Speed Intermittent Rufflers</li> <li>Intermittent all styles</li> <li>Operator accessibility, especially on</li> </ul>	4
Intermittent Rufflers     132539 Ballerina ruffler       • Intermittent all styles     •	2
	a
<ul> <li>Subjected decessionly, especially of a collars and small parts</li> <li>4500 RPM vs 2000 RPM</li> <li>Ruffling blade lifter for easier loading of the ply to be ruffled</li> <li><b>132544</b> Three piece topstitch (yoke) ruffler</li> </ul>	) ]
132521       Intermittent ruffling for sleeve setting         132545       Three piece topstitch ruffle	
132522       Edge to edge ruffling	
132531         Ruffling lace between two plies "sandwich ruffler"         132531         132549         Intermittent ruffling on top of garment (suspended)	
132534 Lace between two ply collar and inserting cord and piping	
132535 Cord piping and binding	3
132536         Intermittent ruffling         and binding         Intermittent ruffling         Intermittent ruffling <td>)</td>	)
132537       Intermittent ruffling and binding       Image: Second secon	)
132538         Intermittent lace         ruffling and binding         Intermittent lace         ruffling and binding	

### www.atlatt.com • sales@atlatt.com

 PATENTS:
 Our equipment may be covered by one or more patents.

 Please go to the following web page for an up-to-date patent list: www.atlatt.com/patents.php
 92018 Atlanta Atlachment Co.

 19151080719
 19151080719

362 Industrial Park Drive Lawrenceville, GA 30046 USA +1 (770) 963-7369 • FAX +1 (770) 963-7641 Atlanta Attachment Company The Company that Sudden Servicebuilt

1375	tee Shirts	PLACKET Shirt	SWEAT Shirt	HOODED Sweat Shirt	SWEAT Pants & Shorts	OTHER	ATTACHMENTS & Other Equip	WORKSTATION
	Images may	/ include opti	ions.					
				100				

### **Vibrating Binder**

A mechanically operated device designed to provide an oscillating movement to a right angle binder.

• All industrial flat and cylinder bed machines.

#### **OPERATION:**

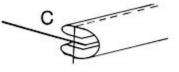
When sewing stretch binding the unit is adjusted to move the folder in synchronization with the feed dog. The distance of movement should be greater than the stitch length. This movement allows the binder to draw additional material from the roll and feed fullness under the foot. This relieves the tension created by the binding turning the 90 degree corner, and reduces the pucker and waving resulting from that tension.

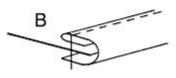
SPECIFICATIONS:

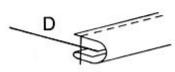
Maximum speed: 4250 RPM











### www.atlatt.com • sales@atlatt.com

 PATENTS:
 Our equipment may be covered by one or more patents.

 Please go to the following web page for an up-to-date patent list:
 www.atlatt.com/patents.php

 © 2018 Atlanta Attachment Co.
 19151080719

362 Industrial Park Drive Lawrenceville, GA 30046 USA +1 (770) 963-7369 • FAX +1 (770) 963-7641

SEWVING E

Atlanta Attachment Company The Company that

## **1800P**

TEE PLACKET SHIRTS SHIRT

HOODED SWEAT SWEAT PANTS & SHIRT SHORTS

SWEAT

SHIRT

OTHER

ATTACHMENTS & **OTHER EQUIP** WORKSTATION

Images may include options.

### **Programmable Center Knife Gauge Set**

#### Set-in pockets

- Pocketed knit jackets •
- Sweatpants •
- Pockets for placket shirts
- Pockets on knit shorts
- Most industrial two needle lockstitch • sewing machines

#### DESCRIPTION

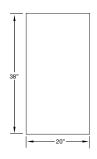
A retrofit gauge set with movable center knife to facilitate the cutting of pocket opening in panel and pocketing material. The knife begins to cut in front of sewing stitches and moves to the rear of the needles during the sew cycle. This differential in sew length versus cut length may be changed as desired.

#### **OPERATION**

The operator places garment panel and pocketing material under presser foot, presses sewing treadle to begin sew cycle. The knife automatically shifts to the rear position after the beginning backtack is completed. The knife is reset to the front position upon completion of the finished sew cycle, thread trim and foot-lift. A machine equipped with stitch count capability will allow the operator to press the treadle once to complete the cycle automatically.

#### **OPTIONS**

Needle Gaps: 9/16" - 3/8" - 1/4"

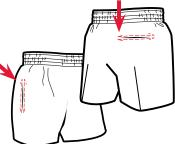


Footprint











SPECIFICATIONS				
Voltage (v/ph/hz)	220v 1ph			
Current (amps)	5			
Air pressure (psi)	90			
Air consumption (cfm)	2			
PRODUCTION				
Shorts per hour	210			
Pants per hour	185			

Depending on material and size of parts

### www.atlatt.com • sales@atlatt.com



#### Atlanta Attachment Company The Company that

PATENTS: Our equipment may be covered by one or more patents. Please go to the following web page for an up-to-date patent list: www.atlatt.com/patents.php © 2018 Atlanta Attachment Co. 19151080719

Lawrenceville, GA 30046 USA +1 (770) 963-7369 • FAX +1 (770) 963-7641

362 Industrial Park Drive

Sudden Service built

## 1907A

TEE P Shirts HOODED SWEAT SWEAT PANTS & SHIRT SHORTS ATTACHMENTS & OTHER OTHER EQUIP

& Equip workstation

Images may include options

#### Placket Shirt Collar Set & Tape

#### Fashion Knit Collar Set & Tape Attachment Gives Two-Needle Look to Finished Garment

 Modified industrial safety stitch machines

#### DESCRIPTION

A clean finish taping folder mounted to a safety stitch type machine behind the edge trimming knife. This folder, combined with a scissor type cutter, allows the collar seam to be taped as the collar is set. Topstitching the tape and hanging the label in a separate operation produces a flat, uniform collar seam and gives a two-needle taping look to the finished garment.

#### OPERATION

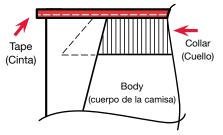
An operator aligns the collar to the shirt and folds the placket over the collar. The shirt is sewn with a single needle 401 stitch to the point where the leading edge is at the tape cutter and the operator touches a knee switch to actuate the cut-apart. Sew continues and the placket is folded over the trailing end of the collar. The tape is cut as sew is completed.

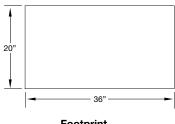
OTHER MODELS

273-4









Footprint

### www.atlatt.com • sales@atlatt.com



### Atlanta Attachment Company

 PATENTS: Our equipment may be covered by one or more patents.

 Please go to the following web page for an up-to-date patent list: www.atlatt.com/patents.php

 © 2018 Atlanta Atlachment Co.
 19151080719

362 Industrial Park Drive Lawrenceville, GA 30046 USA +1 (770) 963-7369 • FAX +1 (770) 963-7641

SPECIFICATIONS Air pressure (psi)

Air consumption (cfm)

Ita Attacnment Company The Company that

> Sudden Service built 45

60

1

PLACKET SWEAT SHIRT SHIRT

## **3361K**

TEE PLACKET Shirts Shirt HOODED Sweat Sweat Shirt Shirt SWEAT PANTS & SHORTS OTHER ATTACHMENTS & Other Equip Workstation

Images may include options.

### Shoulder-to-Shoulder Taping Attachment with Cutter

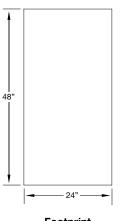
- Recessed blade to enhance safety
- Increased production by eliminating separate
- cut-apart operation
- Eliminates ergonomic problems associated with a manual cutting operation.
- Easy load increasing production
- Easy in-plant installation to existing machines.
- Operator can easily change the cutter because we use common utility knife blades
- Most off-the-arm machines

#### DESCRIPTION

Designed specifically for shoulder-toshoulder taping of tee shirts on off-thearm machines. Easy to adjust tape cutter, thumb switch, folder, tape guide, and tape reel. An optional foot switch or knee switch is also available.

#### OPERATION

The operator raises the presser foot into the locked position and pulls a bundle of shirts onto the arm of the machine, then lowers the foot to the sewing position and begins sewing. Each shirt is sewn and cut apart, eliminating a separate cutting operation.



Footprint







Common utility knife replacement blades

SPECIFICATIONS	
Voltage (v/ph/hz)	220v 1ph
Current (amps)	5
Air pressure (psi)	90
Air consumption (cfm)	7
Shipping weight (lbs)	700
Shipping dimensions (w/l/h, inch)	60 x 46 x 53
PRODUCTION	
Pieces per hour	1080

Depending on material and size of parts

### www.atlatt.com • sales@atlatt.com



#### Atlanta Attachment Company The Company that

PATENTS: Our equipment may be covered by one or more patents. Please go to the following web page for an up-to-date patent list: www.atlatt.com/patents.php © 2018 Atlanta Atlachment Co. 19151080719

Sudden Service

## **AP22E4**

TEE PLACKET SHIRTS

HOODED SWEAT SWEAT PANTS & SHIRT SHORTS ATTACHMENTS & **OTHER EQUIP** WORKSTATION

OTHER

Images may include options.

### Shirt Collar Set & Tape

#### Collars • Cuffs • Bottom Bands

- Private label prior to shipping
- Electronic metering provides: ٠ Uniform sizing Push button size changes Consistent repeatability
- Self-contained unit applicable to most • industrial overlock machines

#### DESCRIPTION

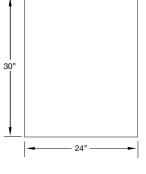
The shirt collar is set and tape applied with one shoulder closed in one operation. This provides a shoulder-seam-to-shoulderseam display tape and allows tape topstitch and label as final operation.

#### **OPERATION**

Consists of a variable speed rib knit collar tape feeder and a movable taping folder. The collar is applied to a shirt with one shoulder open. The taping is engaged at start of sew and disengaged as the shoulder seam approaches the presser foot.

#### **OPTIONS**

ATC1 close couple pneumatic Scissor knife (as shown in photos)



Footprint





### Atlanta Attachment Company

PATENTS: Our equipment may be covered by one or more patents. Please go to the following web page for an up-to-date patent list: www.atlatt.com/patents.php © 2018 Atlanta Attachment Co. 19151080719 362 Industrial Park Drive Lawrenceville, GA 30046 USA +1 (770) 963-7369 • FAX +1 (770) 963-7641 The Company that



SPECIFICATIONS				
Voltage (v/ph/hz))	220v 1ph			
Current (amps)	5			
Air pressure (psi)	90			
Air consumption (cfm)	2			
PRODUCTION				
Pieces per hour	210			
Depending on motorial and aize of parts	· · · · · · · · · · · · · · · · · · ·			

Depending on material and size of parts

SWEAT SHIRT SHIRT

## AP26S

TEE PLACKET SHIRTS SHIRT HOODED SWEAT SWEAT PANTS & SHIRT SHORTS

SWEAT

SHIRT

ATTACHMENTS & OTHER OTHER EQUIP W

EQUIP WORKSTATION

Images may include options.

### Automatic Backlatch System

## The most simple, trouble-free backlatch in the world!

- Instantaneous tensionless backlatch
- No knots or skipped stitches, guaranteed!
- Minimal operator training
- Electronic motor not required
- Reduces needle & parts breakage
- Eliminates repairs
- Most industrial over-locks
- Motor: Clutch or electronic

#### DESCRIPTION

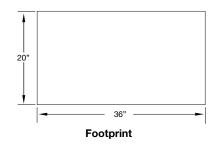
A pneumatically controlled and operated system consisting of patented hollow chaining tongue throat plate, chain cutting knife, and pneumatic foot-lift control package.

#### OPERATION

The operator folds and places the part to be sewn at or under the presser foot in normal fashion. As the sew treadle is depressed, the automatically controlled vacuum generator draws the chain from the previous piece toward the operator into the hollow chaining tongue as the chain is sewn into the seam. Upon completion of sew, the operator draws the piece to the rear of the unit and cuts the chain by depressing a knee or heel switch. The amount of chain which remains is automatically drawn into the chaining tongue to form the backlatch for the next piece. Electronic motor is not required.

#### OPTIONS

Available with photo cell control in conjunction with electronic motor. Feed dogs



### www.atlatt.com • sales@atlatt.com

PATENTS: Our equipment may be covered by one or more patents. Please go to the following web page for an up-to-date patent list: www.atlatt.com/patents.php © 2018 Atlanta Atlachment Co. 19151080719 48




362 Industrial Park Drive

Lawrenceville, GA 30046 USA

+1 (770) 963-7369 • FAX +1 (770) 963-7641

Atlanta Attachment Company The Company that

Sudden Service built





Patented Works with clutch or electronic motor

SPECIFICATIONS	
Voltage (v/ph/hz)	220v 3ph
Current (amps)	5
Air pressure (psi)	90
Air consumption (cfm)	7

## **AP28**

PLACKET TEE SHIRTS SHIRT

HOODED SWEAT PANTS & SHIRT

SWEAT

SHIRT

SWEAT

SHORTS

ATTACHMENTS & OTHER EQUIP OTHER

WORKSTATION

Images may include options

### **Electronic Metering**

#### Upper or Lower Metering System

- Easy digital setting •
- Non-slip metering head •
- Available for all machines ٠
- Optional dual tension controls
- Free-stand unit to fit all sewing heads • and applications

#### DESCRIPTION

An electronically controlled metering system with stepping motor drive. This unit gives accurate repeatable size control. The unit is available with single or dual controls for intermittent metering.

#### OPERATION

The electronic control utilizes a synchronizer to activate the stepping motor driven metering head in unison with sewing speed. Tension settings are changed by the push of a button.

#### **OPTIONS**

Dual tension control for intermittent metering or multi-function metering settings.

- AP28M Miniature electronic metering device (Lower Mount) Close couple pneumatic scissor ATC1
- knife





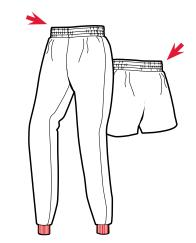
Upper metering




SPECIFICATIONS

Voltage (v/ph/hz)

Current (amps)





### www.atlatt.com • sales@atlatt.com



Atlanta Attachment Company The Company that Sudden Service

220v 1ph

3

PATENTS: Our equipment may be covered by one or more patents. Please go to the following web page for an up-to-date patent list: www.atlatt.com/patents.php © 2018 Atlanta Attachment Co. 19151080719

49

built

## AT112

SWEAT

SHIRT

ATTACHMENTS & Other Equip Workstation

#### Images may include options

## Programmable Cutter Cap Operation

Electronically controlled, air operated device, designed to cut apart and/or trim continuous sewn material such as binding, belt loops, waistbands, etc., up to 1 1/2" wide. This unit consists of a fast action toggle link knife, a 10-function control box, two retro-reflective eyes, two three-digit counters and a pneumatic power pack.

- Eliminate the costly cut-apart operation
- Available for any make or model flatbed or cylinder arm machine
- Ten function control box for multiple operations
- Installs in-plant in approximately two hours
- Switch to a different machine as needed
- Does not require special electronic motor
- Binding saving feature, stops the sewing machine automatically after the trailing edge cut
- All industrial flat bed or cylinder bed lock & chain-stitch machines. Unit may be transferred from one machine to another after initial installation procedure.

#### **OPTIONS**

Binding may be cut flush with the garment on both ends or a specified length of binding can be left to fold back and tack, or form tie strings, unit may be used as a loop cutter, label insert control and end trim, or any of six other operations.



OTHER



#### OPERATION

The operator positions the rotary selector switch to choose any one of the following 10 functions:

- 1. Cut leading edge and trailing edge with auto-stop binding saver.
- 2. Cut leading edge and trailing edge without auto-stop binding saver.
- 3. Cut leading edge only.
- 4. Cut trailing edge only.
- 5. Cut trailing edge only with auto-shop binding saver.
- 6. Butt garments and cut apart (using trailing edge counter).
- 7. Cut long tie strings (apron, shoulder ties, etc.).
- 8. Continuous cut belt loops, belts, ties (using trailing edge counter).
- 9. Same as #8 above except also uses leading edge counter to stop machine after cutting preset number of pieces.
- 10. Uses leading edge counter to stop for label insertions, cuts trailing edge with auto-start binding saver.

Depressing the manual cut button resets the knife after selection. All cuts whether flush or preset length are accurate within + or - one stitch. The binding saver will automatically stop the sewing machine to reduce material waste.

### www.atlatt.com • sales@atlatt.com



Atlanta Attachment Company The Company that Sudden Service•

built

Lawrenceville, GA 30046 USA +1 (770) 963-7369 • FAX +1 (770) 963-7641

362 Industrial Park Drive

## AT116K

TEE PLACKET SHIRTS SHIRT

HOODED SWEAT SHIRT

SWEAT

SHIRT

SWEAT

PANTS &

SHORTS

ATTACHMENTS & OTHER **OTHER EQUIP** 

WORKSTATION

Images may include options.

### Programmable **Fast Action Knife**

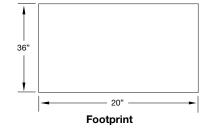
- Self-contained system does not require ٠ electronic motor
- Binding .
- Taping •
- Belt Loops ٠
- Apron Strings •
- Cap Sweat Bands •
- Collarettes
- Most industrial sewing machines •

#### DESCRIPTION

An electronically controlled pneumatic scissor-type knife designed to cut apart and/or trim continuous sewn material such as binding, belt loops, waistbands, etc., up to 1 1/2" wide. This unit consists of a fast action toggle link knife, a keypad programmable control box with LCD readout, edge sensing and stitch count capability, with automatic binding saver to prevent material waste.

#### **OPERATION**

The operator selects any programmed function by pressing numbers on the keypad (the stitch count and cut function are clearly visible on an LCD readout). Each sequence may be inspected or altered by following the program sequence; for example, program one, cut leading and trailing edge with automatic binding saver: material is inserted into a binder and depressing the sew treadle initiates sewing. A reflective eye senses the leading edge and the binding is cut after a preset number of stitches without stopping. Sewing continues until the trailing edge is sensed and after counting the preset number of stitches the binding is cut and sewing is automatically stopped to prevent material waste. Any number of cut and trim values may be entered and retained for different styles or sizes.



#### SPECIFICATIONS Voltage (v/ph/hz) 220v 1ph Current (amps) 5 Air pressure (psi) 60 Air consumption (cfm) 4

### www.atlatt.com • sales@atlatt.com



Atlanta Attachment Company

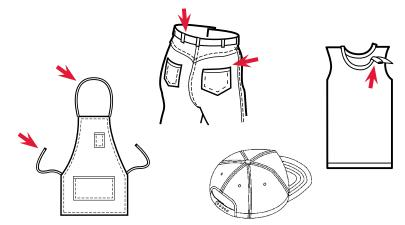
PATENTS: Our equipment may be covered by one or more patents. Please go to the following web page for an up-to-date patent list: www.atlatt.com/patents.php © 2018 Atlanta Attachment Co. 19151080719

#### 362 Industrial Park Drive Lawrenceville, GA 30046 USA +1 (770) 963-7369 • FAX +1 (770) 963-7641

## The Company that

Sudden Service built 51





## AT116L

TEE PLACKET Shirts Shirt HOODED Sweat Shirt

SWEAT

SHIRT

SWEAT PANTS & SHORTS OTHER ATTACHMENTS & Other Equip Workstation

Images may include options.

### Programmable Jeans Front Pocket Taping System

The single upturn hemmer hems the curved front pocket while attaching the pocket lining and tape. An electronically controlled fast action knife cuts the tape flush without stopping.


- Self-contained system does not require electronic motor
- Hems & tapes curved jeans front pocket without twist or roll-out
- Separate controls for hemming left and right pockets
- Most industrial two-needle lock-stitch sewing machines.

#### **OPERATION**

The operator places the pocket and the lining in the folder. Sewing begins and the fast action knife cuts the tape flush on the leading edge. At the completion of sew, the trailing edge tape is also trimmed flush.

#### PRODUCTION

Approximately 207 pieces per hour depending on material and size of parts.-





SPECIFICATIONS	
Voltage (v/ph/hz)	220v 1ph
Current (amps)	60
Air pressure (psi)	90
Air consumption (cfm)	4

### www.atlatt.com • sales@atlatt.com



### Atlanta Attachment Company

PATENTS: Our equipment may be covered by one or more patents. Please go to the following web page for an up-to-date patent list: www.atlatt.com/patents.php © 2018 Atlanta Attachment Co. 19151080719 The Company that Sudden Service

## AT140

TEE PLACKET Shirts shirt HOODED Sweat Shirt

SWEAT

SHIRT

SWEAT

PANTS &

SHORTS

ATTACHMENTS & OTHER OTHER EQUIP WORKSTATION

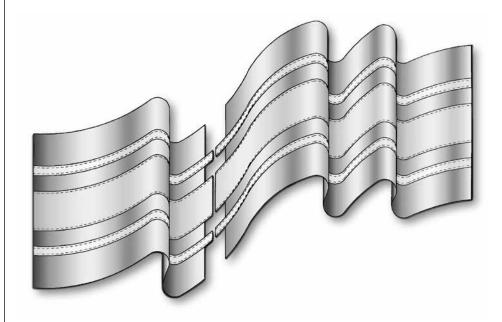
Images may include options.

### **Center Cut-Apart for Stripes**

Center Cut-Apart Knife for Separating Pieces where Stripes or Bands are Sewn in the Middle of the Fabric.

- Pneumatic operation with safety device
- Controls may be pneumatic, electric or automatic
- Long lasting, low cost round blades
- Effective cutting width to suit your operation
- Custom designed to fit most industrial machines





SPECIFICATIONS	
Air pressure (psi)	60
Air consumption (cfm)	2

### www.atlatt.com • sales@atlatt.com



Atlanta Attachment Company The Company that

 PATENTS: Our equipment may be covered by one or more patents.

 Please go to the following web page for an up-to-date patent list: www.atlatt.com/patents.php

 © 2018 Atlanta Attachment Co.
 19151080719

362 Industrial Park Drive Lawrenceville, GA 30046 USA +1 (770) 963-7369 • FAX +1 (770) 963-7641

Sudden Service

## **WW22**

TEE PLACKET Shirts shirt HOODED Sweat Shirt

SWEAT

SHIRT

SWEAT

PANTS &

SHORTS

ATTACHMENTS & OTHER OTHER EQUIP WORKSTATION

Images may include options.

#### Walker Tape Feeder


# The Walker Tape Feeder is a dispensing device for all types of zipper chain, lace, elastic or other trims.


The tape feeder unit keeps slack in trim and delivers it to the sewing machine in a relaxed condition. This eliminates inconsistent measurements for garments with elastic and increases production because there is no wasted trim or time. Can be mounted above or below the tabletop.

• All industrial sewing machines

**OPTIONS WW2220** - 220v **WW2210** - 110v

Aluminum, steel, rubber, or zipper-grooved rollers





SPECIFICATIONS	
Voltage (v/ph/hz)	110 or 220v 1ph
Current (amps)	2

### www.atlatt.com • sales@atlatt.com



Atlanta Attachment Company The Company that

PATENTS: Our equipment may be covered by one or more patents. Please go to the following web page for an up-to-date patent list: www.atlatt.com/patents.php @ 2018 Atlanta Attachment Co. 19151080719

Lawrenceville, GA 30046 USA +1 (770) 963-7369 • FAX +1 (770) 963-7641

362 Industrial Park Drive

Sudden Service

# FOLDERS and OTHER ATTACHMENTS

**Sewing Machine Folders** & Attachments

We have a dedicated division just for making folders and attachments. This is what our company was founded on in 1969 and our team of skilled craftsmen create these folders by hand to meet the specifications of your products.

- Standard binders and folders in stock •
- Custom made binders and folders made in 5-7 working days from customer supplied sample



201 **Right Angle Binder** 



423 Elbow Banding Folder



Sleeve Facing Folder





**Block Binding** 



Clean Finish Swing Hemmer



Zipper Attachments



Hemming Attachments



192 Collarette Binding Folder







55

PATENTS: Our equipment may be covered by one or more patents. Please go to the following web page for an up-to-date patent list: www.atlatt.com/patents.php © 2018 Atlanta Attachment Co. 19151080719

www.atlatt.com • sales@atlatt.com

362 Industrial Park Drive Lawrenceville, GA 30046 USA +1 (770) 963-7369 • FAX +1 (770) 963-7641

SWEAT PANTS & OTHER SHORTS

HOODED

SWEAT

SHIRT

ATTACHMENTS & OTHER EQUIP WORKSTATION

Images may include options.

PLACKET

SHIRT

SWEAT

SHIRT

TEE

SHIRTS

GA	UGE	<b>SETS</b>	

TEE PLACKET SHIRTS SHIRT HOODED SWEAT SWEAT PANTS & SHIRT SHORTS

SWEAT

SHIRT


ATTACHMENTS & OTHER OTHER EQUIP WORKSTATION

Images may include options.

Presser Foot Feed Dog Throat Plate Needle Holders Looper Holders Needle Guards Knives

Atlanta Attachment is a complete source for your gauge set needs. Our sets are produced to exact specifications for your individual needs. The most popular gauge sets are in stock. We can produce replacements or special needs within 10 working days. Call our sales staff to see what we can do to meet your needs.





### www.atlatt.com • sales@atlatt.com



PATENTS: Our equipment may be covered by one or more patents. Please go to the following web page for an up-to-date patent list: www.atlatt.com/patents.php © 2018 Atlanta Attachment Co. 19151080719 +17770 963-7360 + EA

Lawrenceville, GA 30046 USA +1 (770) 963-7369 • FAX +1 (770) 963-7641 Atlanta Attachment Company The Company that Sudden Servicebuilt

	P	E		A	LS
--	---	---	--	---	----

TEE PLACKET SWEAT SHIRTS SHIRT SHIRT HOODED SWEAT SWEAT PANTS & SHIRT SHORTS

ATTACHMENTS & OTHER EQUIP OTHER WORKSTATION

Images may include options.

### **Sewing Machine Pedals**

- Sit-down pedals for clutch • or electronic motors
- Stand-up pedals .
- Various configurations from 1 to 4 pedals to control all or individual functions
- Custom pedals manufactured to • customer specification.



362 Industrial Park Drive Lawrenceville, GA 30046 USA +1 (770) 963-7369 • FAX +1 (770) 963-7641 Atlanta Attachment Company The Company that



## **PULLERS**

TEE PLACKET SHIRTS SHIRT HOODED Sweat Shirt

SWEAT

SHIRT

) SWEAT PANTS & Shorts


OTHER

ATTACHMENTS & Other Equip Workstation

#### Images may include options.



- Synchronized close coupled pullers
- Continuous feed type pullers
- Custom design for each operation
- Top or bottom drive
- Top & bottom drive
- Special rollers: steel, rubber, urethane, fiber, knurled, fluted or plain
- Upper & lower compensating rollers
- Available for all machine classes



### www.atlatt.com • sales@atlatt.com



362 Industrial Park Drive

Lawrenceville, GA 30046 USA

+1 (770) 963-7369 • FAX +1 (770) 963-7641

Atlanta Attachment Company The Company that Sudden Service built

 PATENTS:
 Our equipment may be covered by one or more patents.

 Please go to the following web page for an up-to-date patent list:
 www.atlatt.com/patents.php

 © 2018 Atlanta Attachment Co.
 19151080719

## **STANDS & TABLES**

TEE SWEAT SHIRTS PLACKET SHIRT HOODED SWEAT SWEAT PANTS & SHIRT SHORTS ATTACHMENTS & OTHER OTHER EQUIP WORKSTATION

Images may include options.

### **Sewing Machine Stands**

- Sit-down operation
- Stand-up operation (reinforced)
- Ergo stands with manual or electric height adjustment
- All stands available with or without casters
- Tiltable with hand crank



### **Sewing Machine Tables**

- All shapes and sizes available from 20" x 48" rectangular, to 48" x 60" L-shape
- Custom tables available by special order
- Custom engineered air floatation tables









Smooth

Textured

### www.atlatt.com • sales@atlatt.com

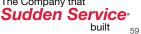


 PATENTS:
 Our equipment may be covered by one or more patents.

 Please go to the following web page for an up-to-date patent list:
 www.atlatt.com/patents.php

 © 2018 Atlanta Attachment Co.
 19151080719

362 Industrial Park Drive Lawrenceville, GA 30046 USA +1 (770) 963-7369 • FAX +1 (770) 963-7641 Atlanta Attachment Company The Company that



## SYSTEMS & CONTROLS PT-2000

TEE PLACKET Shirts shirt SWEAT SWEAT SHIRT SHIRT

HOODED SWEAT SWEAT PANTS & SHIRT SHORTS

OTHER

ATTACHMENTS & Other Equip Workstation

Images may include options.

### Serial Bus Control System

### 8.4" Color Screen

#### Automated Sewing Equipment with the Patented Serial Bus Control System

#### **Unconditional Warranty**


3 Years Unconditional...Period!

Our new Serial Bus Control System is a quantum change for our automated sewing equipment and the sewn products industry. Our Serial Bus System, based on only four wires, is self-diagnostic and offers helpful solutions to solve the problem.

An operator using a touch screen control panel manages this rugged, uncomplicated system. Designed to international standards, this multi-lingual, easy to operate interface will allow parameters to be saved, allow technician access with password protection and offers a built-in production performance monitor which can be networked to a central computer.

A warranty is a fulfillment promise to be honored with pride. At Atlanta Attachment Company we are proud to honor our 3-Year warranty which is unsurpassed in the industry. This warranty covers all electrical components of the state-of-theart Serial Bus Control System used on our Automated Sewing Workstations.





Modules & Connectors



Ports included: Ethernet USB (2) USB Download

### www.atlatt.com • sales@atlatt.com

 PATENTS:
 Our equipment may be covered by one or more patents.

 Please go to the following web page for an up-to-date patent list:
 www.atlatt.com/patents.php

 © 2018 Atlanta Atlachment Co.
 19151080719

362 Industrial Park Drive Lawrenceville, GA 30046 USA +1 (770) 963-7369 • FAX +1 (770) 963-7641

SEWING P

Atlanta Attachment Company

The Company that Sudden Service built

60

## **SYSTEMS & Software HSView**

TEE PLACKET SHIRTS SHIRT

HOODED SWEAT SHIRT

SWEAT

SHIRT

SWEAT PANTS & SHORTS OTHER ATTACHMENTS & **OTHER EQUIP** WORKSTATION



### **RFID** Technology

Making Inventory **Management Easier** 

- Software and hardware solutions to ٠ manage all areas of inventory
- Application modules: - Raw Materials - WIP

  - Finish Goods
  - Shipping
  - Printing
- Modules can be implemented • in stages
- RFID readers count and identify products or components automatically when passing through readers or when read by hand scanners
- No need to count and manually input individual items
- Increased accuracy of inventory on • a daily, weekly or monthly basis
- Reduction in time, production loss, ٠ and labor cost from taking physical inventories
- ٠ Purchase pre-made tags or print **RFID** tags
- Placement of RFID tag can be most ٠ anywhere in the product
- Exception reporting ٠

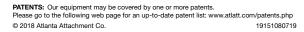
#### Additional items available

- Integration assistance into current ٠ operational software
- Customized reporting •



Placement of RFID tag can be most anywhere in the product

### www.atlatt.com • sales@atlatt.com





362 Industrial Park Drive

Lawrenceville, GA 30046 USA


+1 (770) 963-7369 • FAX +1 (770) 963-7641

#### Atlanta Attachment Company The Company that

Sudden Service built 61

Images may include options





## SYSTEMS & Software Shop Floor Control

Images may include options



## BYTETIME™ Real-Time Shop Floor Control

- Piecework or Hourly Payroll
- Production Tracking
- Quality Control
- Machine Parts Tracking
- Shipping and Receiving

Industry experience since 1976 and over 100,000 installed users in 17 countries,

Byte is the most advanced and mature Shop Floor Control System to the sewn products industry. Based on off the shelf Wi-Fi technology utilizing Android tablets.

- In-house Development
- Made in USA
- Flexible & Customizable
- Batch + Real Time, Hybrid or Both

#### COST ADVANTAGES

Cut excess labor cost Higher productivity Lower wip inventory Reduce payroll errors No bundle ticket coupons Reduce payroll processing

#### **OPERATIONAL ADVANTAGES**

Reduce labor Faster throughput/less WIP Balanced lines Better employee morale Lower turnover Improved quality More accurate payroll Clock in/out at workstation Quicker response time

#### TECHNICAL ADVANTAGES

 Sql database - for flexibility and performance.

 Tablets - Android

 Wireless - no wired installation required.

 Connectivity - direct integration with Byte's payroll and ERP modules.

 Reliable - stores transactions when network down.

#### **OPERATORS / EMPLOYEES**

Time - replaces punch clock for in/out and breaks. Pacing - helps operator achieve target Always on - camera, for easy qr/bar code scanning. Simple - intuitive user interface.

### SUPERVISOR APP

Operators - track operator efficiency Off-Standard - direct or remote off standard approval Repairs - track bundle or unit repairs Production - track WIP through assigned sections Support - get instant notification of operator calls

### www.atlatt.com • sales@atlatt.com



Atlanta Attachment Company The Company that

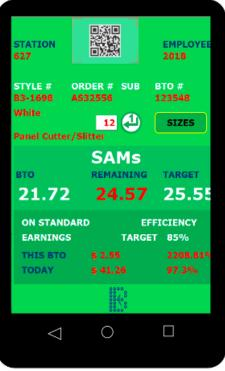
Sudden Service

built

PATENTS: Our equipment may be covered by one or more patents. Please go to the following web page for an up-to-date patent list: www.atlatt.com/patents.php @ 2018 Atlanta Atlachment Co. 19151080718 CO 362 Industrial Park Drive Lawrenceville, GA 30046 USA +1 (770) 963-7369 • FAX +1 (770) 963-7641

62

Images may include options.



**Production App** 



A uniquely redefined Shop Floor Control and piecework payroll system based on inexpensive, off-the-shelf,

OTHER

Wi-Fi enabled Android Tablets is simple to learn, deploy and operate. Byte's software suite includes a bundle tracking system which has been reinvented from the

ground up. It was co-developed with sewn products manufacturing customers and is now a shop floor system that satisfies the software requirements of large and small manufacturing companies AT AN AFFORDABLE COST.

From WIP tracking through Piecework Payroll and all of the HR issues associated with a sewn products manufacturing company are available with software modules from Byte's ERP Software Suite.

Simple to deploy, the system operates over standard Wi-Fi protocol and requires no network wiring or unusual proprietary hardware. Deploy and train in days rather than weeks. The Android Tablets have an app that keeps the camera on so that passing a Bundle tag with a QR code in front of it, records the bundle number. The tablet itself has an ID setup in Byte to Identify which operation is being performed at that station and the operator logs into the tablet in order to credit the work to the right operators. Each of the transactions is time stamped to allow for efficiency and pay calculations.

Using this advanced technology, operators are able to quickly log in or perform routine functions simply by scanning their employee badge. The ability to automate common tasks for both operators and supervisors adds efficiency to the manufacturing process.

## There are four primary APPs available for BYTETIME<sup>™</sup>

Operator - As described above and much more.

**Supervisor** – Receives Off-Standard call from operator and allows approval from the floor or desk. Tracks off standard, efficiencies, WIP and repairs.

**Quality** – Full QC and statistical analysis for in-line, final,block and product inspections with normal and accelerated AQL tables.

**Equipment** – Mechanics monitor operator or supervisor calls for maintenance. Machines by ID are analyzed and scheduled for repairs.

All administrative chores are performed seamlessly between the tablets and the database that insures instant validation and synchronization between the tablets and the database.

### www.atlatt.com • sales@atlatt.com

 PATENTS:
 Our equipment may be covered by one or more patents.

 Please go to the following web page for an up-to-date patent list:
 www.atlatt.com/patents.php

 © 2018 Atlanta Atlachment Co.
 19151080719

362 Industrial Park Drive Lawrenceville, GA 30046 USA +1 (770) 963-7369 • FAX +1 (770) 963-7641



Atlanta Attachment Company The Company that



# **EXPENDABLE REPLACEMENT PARTS**

## A few of the product lines carried:

- Atlanta Attachment
- Brother
- Cash
- ConsewDurkopp Adler
- DurkoEfka
- Galkin
- Gribetz
- Groz-Beckert
- ITW Dynatec
- Juki
- Meistergram
- Mitsubishi
- Organ
- Pegasus
- Pfaff
- Porter
- Ricoma
- SchmetzSinger
- Singer
- SunStarTajima
- Typical
- Union Special
- United
- Vetron
- Wilcox & Gibbs
- Yamato

- Type of Parts
- Cutting Blades
- Feed Dogs
- Knives
- Loopers
- Needle Bars
- Presser Feet
- Rotary Hooks
- Spreaders
- Shears & Scissors
- Synchronizers
- Needles

## Is Your Sewing Equipment In Need of a Replacement Part?

We stock replacement parts for most industrial sewing machines for the sewn products industry

### www.atlatt.com • sales@atlatt.com



### 72 Hours or FREE!\*

As the leading supplier of automated sewing workstations, Atlanta Attachment Company pledges unequaled service and support to our valued customers. We pledge to maintain inventories of the recommended spare parts for our automated workstations<sup>\*</sup> and to ship those replacement parts within 72 hours. If the expendable replacement parts are not shipped within 72 hours they will be

### Free of Charge!

\* Contact sales for the recommended spare parts list and the model workstations covered.



#### Atlanta Attachment Company The Company that

362 Industrial Park Drive Lawrenceville, GA 30046 USA +1 (770) 963-7369 • FAX +1 (770) 963-7641

Sudden Service built

## **PARTS MANAGEMENT**

TEE PLACKET SWEAT SHIRTS SHIRT SHIRT HOODED S Sweat Pa Shirt Sł

SWEAT PANTS & SHORTS OTHER ATTACHMENTS & Other Equip Workstation

Images may include options.

#### APS

#### Automated Parts Management System

- Multi-access drawer modules
- High storage capacity with minimal footprint
- 24/7 secure access
- Touchscreen interface
- Emergency override in case of power failure
- Modular design/easily configurable
- Expandable add-on units
- Comprehensive reporting
- Automated replenishment



### Modular Parts Management System

- Reduce down time by locating organized
- parts more quickly and efficiently Reduce labor time in placing
- Reduce labor time in placing orders
- Reduce shipping charges by consolidating orders
- Minimal square footage required
- Detailed schematics with part numbers
- Modular design

Our modular design, not only saves valuable shop space, it will help your staff organize inventory and reduce total maintenance cost.





Modular Design



APS3



APS2





Partitioned areas with part numbers allow for easy location and to quickly see inventory.

Each drawer has a detailed drawing located on the inside of the lid with part numbers indicated and areas highlighted.

### www.atlatt.com • sales@atlatt.com



+1 (770) 963-7369 • FAX +1 (770) 963-7641

Atlanta Attachment Company

PATENTS: Our equipment may be covered by one or more patents. Please go to the following web page for an up-to-date patent list: www.atlatt.com/patents.php © 2018 Atlanta Atlachment Co. 19151080719 The Company that Sudden Service

### APS1

## **Atlanta Parts Depot**<sup>®</sup>

### FAX Order Form +1 (770) 963-7641

BILL TO	Account No:		SHIP TO			
Company:		REQUIRED	Company:			REQUIRED:
						If different than "BILL TO"
	ZIP:					
Email:			Email:			
Ordered By :		REQUIRED	Phone:			
-						
			Email:			
QTY PART NO	D. DESCRIPTION		2	U/M	PRICE	EXT PRICE
SHIPPING INS	TRUCTIONS Shi	pping, taxes and Intern s will be calculated and	ational documentation 1 added when applicable.		Sub Tota	 I
UPS:	FedX:	Other:		Cradit	Card: #	
Acc #	Acc #					
Ground	Ground					
	□ Air		Name: Exp Date:			
❑ Blue ❑ Orange	Collect					
			Phone No:			
Website: www.atlanta	apartsdepot.com			email: S	ales@atlanta	apartsdepot.com
Atlanta Parts Dep	ot	Atlar	+1(770)	963-7	369 • 8	66-885-5100

362 Industrial Park Drive Lawrenceville, GA 30046 USA

#### 903-1309 000-000-

## **Corporate Headquarters, Sales, Engineering & Service**

Atlanta Attachment Company is a global supplier of sewing workstations, automated sewing equipment, folders, attachments and other labor saving devices for the apparel industry. Our equipment is built from the highest quality materials and with dedicated workmanship. The Atlanta Attachment brand is well known throughout the sewn products industry for its innovative technology.

Our line of apparel production equipment is developed for working with materials such as knit, woven and synthetic. A few of the many products sewn include placket shirts, circular collar and flat collar tee-shirts. AAC offers many sewing workstations for sweatshirts, sweatpants, and hooded sweatshirts. Equipment is also available for producing mens and ladies underwear, blouses and pajamas. More equipment is available for sewing drapery, caps and aprons. Multi-head embroidery equipment can be used for items needing personalization.

AAC stocks a wide variety of sewing machine attachments and folders but from it's inception has specialize in custom sewing machine folders. The Atlanta Parts Depot division delivers one-stop shopping for replacement sewing machine parts.

Our manufacturing facility in Lawrenceville Ga, USA is capable of handling any type of fabrication needed for our equipment.

- Engineering & Design
- Mechanical Assembly
- Electronic Assembly
- Electrical Assembly
- Sub-assembly
- CNC Milling up to 120"
- CNC Lathe
- Manual Milling
- Manual Lathe
- Surface Grinding
- Metal Fabrication
- Metal Finishing
- Tube Bending
- Cutting: Laser, Plasma, Water Jet
- Heat Treating
- Welding
- Painting
- Warehousing
- Distribution & Installation













QR Code for quick accesses to our location in google maps.

### Location

362 Industrial Park Drive Lawrenceville, GA 30046 USA +1 (770) 963-7369 FAX +1 (770) 963-7641

#### Atlanta Attachment Company

is a recognized sewn products industry leader in automated workstations, labor saving devices, folders and ergonomic risk reduction. The company, founded in 1969, has made its policy of **Sudden Service**<sup>®</sup> a way of life in all aspects of operation.

## Sales & Technical Support

## **Sales**



Hank Little President



Doug Guffey VP Sales VP Ventas



Eugenio Fonts VP International Sales



John Price VP Folder Division



Randy Clark VP Midwest Sales





Darrell Miller Eric Iverson Regional Sales Manager Regional Sales Manager

Inside Sales



David Wall Inside Sales Ventas Internas



Michael Leathers Inside Sales Ventas Internas



Julie Garcia Inside Sales Ventas Internas







William Richey VP Customer Service



Jurgen Van Osch Service Manager



Faye Williams Customer Service Executive Assistant

Craig Reichart Service Technician



Jeff Moore Service Technician





John Rogers Product Specialist - Furniture



Languages Represented: Other than English

$\diamond$	Portuguese
	German
	Dutch
>	Afrikaans
: <u>6</u> ;	Spanish



Jose Ortiz Service Technician

Roberto Fernandez Service Technician



Brett Button Service Technician

Adam Broich Service Technician





Justin Ozbolt Service Technician

$\diamond$	Portuguese
	German
	Dutch
$\succ$	Afrikaans
8	Spanish



atlatt.com sales@atlatt.com phone +1 (770) 963-7369 fax +1 (770) 963-7641

362 Industrial Park Drive Lawrenceville, GA 30046 USA



© 2019 Atlanta Attachment Co.